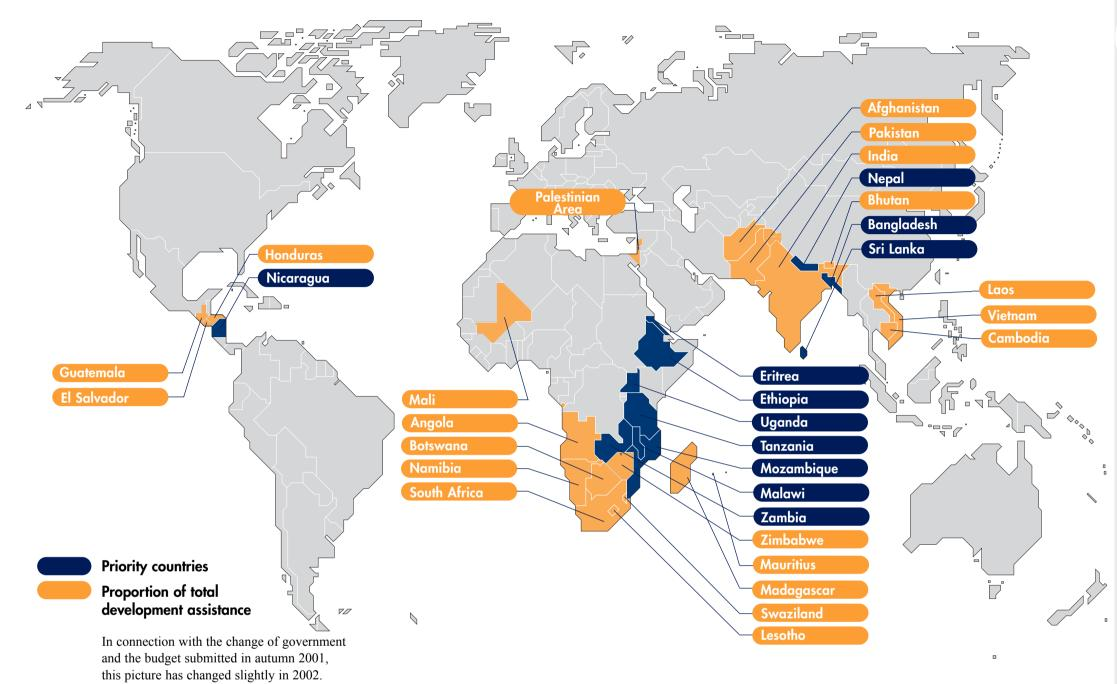


Annual Report 2001



Geographical distribution



Net bilateral development assistance through NORAD by priority area and region 2001

| | Social developr | nent | Economi developr | - | Peace, democracy & human rights Humanitarian efforts | | arian | Other ¹ | | Total | Region | Women & gender equ | ality | Environme natural res | | |
|-----------------------------------|--------------------|-------|---------------------|------|--|------|--------|--------------------|--------|-------|--------|-----------------------|--------|--------------------------|--------|------|
| | NOK m. | % | NOK m. | % | NOK m. | % | NOK m. | % | NOK m. | % | NOK m. | % | NOK m. | % | NOK m. | % |
| Africa | 781.6 | 38.9 | 762.8 | 38.0 | 304.4 | 15.2 | 1.0 | 0.0 | 157.8 | 7.9 | 2007.7 | 52.3 | 577.5 | 28.8 | 507.0 | 25.3 |
| Asia & Middle East | 475.9 | 48.5 | 269.4 | 27.5 | 104.3 | 10.6 | 4.6 | 0.5 | 127.2 | 13.0 | 981.4 | 25.6 | 296.8 | 30.2 | 309.5 | 31.5 |
| Latin America | 136.3 | 31.3 | 115.0 | 26.4 | 130.5 | 30.0 | 9.3 | 2.1 | 44.0 | 10.1 | 435.1 | 11.3 | 150.3 | 34.5 | 87.5 | 20.1 |
| Europe | 24.4 | 45.1 | 13.9 | 25.6 | 15.9 | 29.3 | 0.0 | 0.0 | 0.0 | 0.0 | 54.1 | 1.4 | 0.6 | 1.1 | 3.2 | 5.9 |
| Oceania | 0.2 | 13.5 | 0.0 | 0.0 | 0.0 | 0.0 | 0.0 | 0.0 | 1.2 | 86.5 | 1.4 | 0.0 | 1.4 | 98.5 | 1.2 | 86.5 |
| Global unspecified | 127.0 | 35.6 | 97.9 | 27.5 | 24.6 | 6.9 | 0.5 | 0.2 | 106.5 | 29.9 | 356.5 | 9.3 | 33.3 | 9.3 | 92.5 | 25.9 |
| Total | 1545.4 | 40.3 | 1259.0 | 32.8 | 579.7 | 15.1 | 15.4 | 0.4 | 436.8 | 11.4 | 3836.2 | 100.0 | 1059.9 | 27.6 | 1001.1 | 26.1 |
| ¹ Includes DAC sectors | 410, 420 8 | k 998 | | | | | | | | | | | | | | |

Editorial Staff: Kjell Storløkken (Chief Editor) and Tone Bratteli **Production:** Sørvis Kommunikasjon AS, Camilla Solheim (text) **Design:** Reza/Sørvis

Reproduction and printing: Erik Tanche Nilssen AS **Total circulation:** 6,000

English edition: ISBN 82-7548-186-4

Cover: The front page illustration for NORAD's Annual Report 2001 is by Pedro Jeremias Tembe. Mr Tembe, who signs his work "Dito", was born in 1960 in Maputo, Mozambique. He studied art in the former East Germany and has had a number of solo exhibitions in Mozambique and Germany. His works have also been exhibited in Russia, Angola and Portugal.

1

Contents

o: Per Kr. Lunden/Sø

| 1 | Geographical distribution |
|--------------------|---|
| 2 | Primary goals of NORAD activities |
| 3 | Comments by the Director general |
| 7 8 12 15 | Social development Health and education have the highest priority From doomsday prophets to harbingers of hope Drop-in Centre for street children The Underprivileged Children's Education Programme (UCEP) |
| 17 | Economic development Growth for the poor |
| 21 | Peace, democracy and human rights Rules of behaviour |
| 25 | Women and gender equality Women are the mainstay of society |
| 31 | Environmental and natural resource management The poor are the hardest hit |
| 35 | Statistics, NORAD |
| 46 | Statistics, total (UD + NORAD) |
| 54 | Norwegian development cooperation embassies |
| 55 | The NORAD organization |



Primary goals of **NORAD** activities

The primary goal of Norwegian development assistance is to contribute towards lasting improvements in the economic, social and political situation of the populations of developing countries, with particular emphasis on ensuring that assistance benefits the poorest people. Norway's cooperation partners and aid recipients are primarily players in central and local government, civil society and the private sector.

development cooperation, determines which countries and regions are to have priority and decides how much money is to be spent. The poor people of the world are the most important target group for Norwegian development assistance, as is reflected in the choice of priority countries for development cooperation.

The role of the Storting

The Storting (Norwegian parliament) sets the goals for

Key figures for the NORADs activities¹

| Expenditure (NOK million) | 1999 | 2000 | 2001 |
|--|----------|----------|---------|
| Administration ² | 343.9 | 356.1 | 366.6 |
| Dev. assistance to priority countries ³ | 2 027.5 | 2 092.7 | 2 210.4 |
| Africa | 1 552.8 | 1 540.7 | 1 570.0 |
| Asia | 337.1 | 349.0 | 407.4 |
| Central America | 137.6 | 111.3 | 138.3 |
| Middle East⁴ | 94,4 | 90,4 | 93,9 |
| Information activities, organizations and international cooperation | 907.0 | 985.8 | 1 024.4 |
| Of which development assistance through NGOs | 741.0 | 732.2 | 767.7 |
| Projects to improve the situation of women and gender equality | 14.5 | 14.9 | 14.9 |
| Environ. + natural resource management | 162.8 | 160.0 | 140.4 |
| Private sector and economic development | 437.2 | 398.9 | 354.1 |
| Reporting, research, evaluation and quality assurance | 53.9 | 56.2 | 52.4 |
| General contributions - UN organizations ⁵ | 39.7 | 41.1 | 30.6 |
| Peace, reconciliation and democracy ⁶ | 49.6 | 43.0 | 39.6 |
| TOTAL EXPENDITURE | 4 130.5 | 4 148.8 | 4 233.4 |
| Allocations (NOK million) | | | |
| Allocation from the fiscal budget | 4 089.2 | 4 146.7 | 4 288.9 |
| Brought forward from the previous year | 69.8 | 54.8 | 64.8 |
| Disposable allocation | 4 159.0 | 4 201.5 | 4 353.7 |
| Total disbursements (as of 31 December 01) | -4 130.5 | -4 148.8 | 4 233.4 |
| Funds unexpended/withdrawn | 28.5 | 52.7 | 120.3 |
| | | | ·- · |

¹⁾ The diagram applies only to NORAD. In 2001, the gross amount the Ministry of Foreign Affairs had at its disposal was NOK 7,909.8 million, divided between administration (NOK 228.6 million), bilateral assistance (NOK 2,539.0 million), multi-bilateral assistance (NOK 1,525.4 million) and multilateral assistance (NOK 3,616.8 million). ²⁾ Includes administration both at foreign missions and in Oslo. ³ Including Fredskorpset in 1999 and 2000.

⁴ In 1999: Chapter 191 – Contributions to the Palestinian Area.

⁵⁾ Procurement for the UN Food Programme

⁶⁾ Includes only Chapter 192 – Contributions to the former Yugoslavia

The role of the Government The Government presents proposals for guidelines for development cooperation in the form of reports and propositions to the Storting, and prepares annual proposals for the development assistance budget.

The role of the Ministry of Foreign Affairs

The Ministry of Foreign Affairs is responsible for formulating development cooperation policy and adopts strategies for cooperation with individual countries. The Ministry also administers Norway's multilateral development assistance and Norwegian emergency relief. The Minister of International Development is politically and technically responsible for Norwegian development cooperation.

The role of NORAD

NORAD administers long-term government-togovernment cooperation with almost twenty countries in Africa, Asia and Central America. NORAD works through the Norwegian embassies in the various countries and is thus in a good position to conduct a dialogue with its partners on priorities and operating parameters for development cooperation. NORAD also channels a substantial portion of Norwegian development assistance funds through Norway's cooperation partners in 80 other developing countries in Africa, Asia, Latin America and Europe.

The role of Norwegian professional and technical institutions

NORAD cooperates with Norwegian professional and technical institutions on evaluating and following up the results of development cooperation with individual developing countries. These institutions also provide valuable assistance as advisers and cooperation partners for Norway's partner countries.

The role of recipients

NORAD emphasizes the importance of its partner countries having the main responsibility for development. Recipients are responsible for setting priorities, planning and implementing projects and programmes, and reporting on how resources are used.

"Poverty is, in many ways, the absence of freedom to choose how to live one's own life. The fact that large parts of the world's population do not have this freedom also poses a security risk for those of us who live in the privileged parts of the world."

The fight against poverty and for human dignity

Comments by the Director general



Comments by the Director general



overty is, in many ways, the absence of freedom to choose how to live one's own life. The fact that large parts of the world's population do not have this freedom also poses a security risk for those of us who live in the privileged parts of the world. Information technology, economic globalization and mass migration resulting from wars and conflicts are making the inequitable distribution of wealth increasingly apparent to a growing number of people. The fight against poverty is a battle for more dignified lives for millions of individuals, and is also a battle for peace and security.

The terrorist attacks on New York and Washington on 11 September constituted the single event in 2001 that had the strongest negative impact on the international fight against poverty. These despicable acts, organized and implemented by rich. well-educated religious fanatics, caused the deaths of more than three thousand innocent people. The tragedy did not stop there, however. It is the poor people in the poorest countries who are now paying the highest price. Those who have much to offer but little capital are suffering the most from people's fear of cooperating with and visiting foreign countries. The global economic stagnation that followed in the wake of 11 September has had the strongest impact on the poorest countries. The World Bank has calculated that the global economic decline due to 11 September will cost the poorest countries tens of millions of dollars. One example is Bangladesh, formerly one of the most important suppliers of textiles to the USA, where thousands of textile workers have lost their

livelihoods and important export revenues have disappeared, almost overnight.

NORAD contributes towards international efforts to combat poverty through long-term development cooperation, on which it spent more than NOK 4.2 billion in 2001. Of this, 46 per cent went to Norway's twelve priority partner countries, while 20 per cent went to twelve other important countries. In all, 90 countries in all parts of the world received assistance through NORAD in 2001. This widespread distribution is mainly due to the fact that 30 per cent of bilateral development assistance is channelled through nongovernmental organizations, for which NORAD covers 90 percent of



long-term development cooperation expenditure.

Well over half of NORAD's contributions went to Africa, the continent that is having the most difficulty in achieving development that leads to social and economic growth and reduces poverty. It will be a challenge to maintain the same level

of long-term assistance for poverty reduction in Africa, not least in light of the impact assistance can have on reducing conflicts at both national and regional levels.

Assistance for social development in the education and health sectors accounted for more than 40 per cent of all NORAD transfers in 2001, and is the most important area of focus for long-term development cooperation. The challenge lies in ensuring longterm sustainability in the social sector. Unless it is possible to achieve strong economic development and growth that will cover the operating costs of social services, future generations in partner countries risk facing a bill that they will be incapable of paying. Economic development is NORAD's second most important priority in terms of financing, and in 2001 accounted for almost one third of NORAD transfers. Despite the fact that some African countries are achieving relatively stable economic growth, the African continent is struggling to attract domestic and foreign investment capital. The focus of NORAD's efforts to promote value creation has changed. It is value creation in the developing countries that, in the long term, must cover the costs of a higher standard of living for poor population groups, and we wish to contribute to our partner countries' economic growth potential by improving the framework conditions for private sector development.

Efforts to combat HIV and AIDS were intensified in 2001. In its African partner countries, NORAD is actively involved in national programmes and in joint financing with the UN and others. The rise in the number of orphans and the massive decline in the productive generations in some partner countries as a result of the AIDS epidemic represent serious challenges for the future.

NORAD is increasingly taking part in sector programmes based on a coherent strategy for the development of an entire sector, whereby several donors provide financing and technical assistance under the leadership of the authorities of the partner country concerned. In 2001, approximately NOK 107 million was disbursed for six sector programmes, NOK 30 million more than the previous year. There was a similar increase in allocations for budget support, whereby Norwegian aid funds are incorporated into the state budgets of partner countries.

Sector programmes are a demanding way of working, both for partner countries and for Norwegian embassies. NORAD has therefore selected a few programmes in which it is participating actively, while its contribution to other programmes is limited to providing financing. This applies, for instance, to the health sector in Uganda and the education sector in Ethiopia, where NORAD provides financing for sector programmes through its Swedish sister organization. SIDA. In Malawi. NORAD administers Swedish development assistance and draws on the technical resources of both NORAD and SIDA. The Malawian authorities have clearly expressed their appreciation of this type of cooperation. Cooperation with other donors and simplification for recipient countries will continue to be high on NORAD's agenda. One of the important aims of providing financing through joint financing agreements is to reduce the strain on weak administrative systems in recipient countries.

At the end of 2001, we have thirteen years left to achieve the Millennium Development Goals of halving the number of people living in poverty, providing basic education for all and reducing infant mortality. An international effort is required if these goals are to be met. The richest countries must provide more and better-coordinated aid. Terms of trade and debt must be improved. And, most important of all, the people who have power and authority in poor countries must greatly improve their systems of governance, combat corruption and prepare effective strategies to improve the daily lives of the poorest population groups.

Broad-based international efforts are being made to promote the achievement of these goals. There has been increasing emphasis on improving donor coherence in order to reduce the strains on weak administrative systems in partner countries. An increasing number of developing countries are preparing poverty reduction strategies, and even if it is too early to state that these strategies are working, there is at least a growing willingness among donors and partner countries to allow poverty




Comments by the Director general

reduction strategies to provide the basis for their cooperation. Major donors, such as the EU and the USA, have increased their support for international development cooperation, in both word and deed. If this positive trend continues, there is hope that, by 2015, there will be half as many poor people as there were in 1990, all children will be attending primary schools, and the health of poor population groups will be significantly improved.

Tove Strand Director general



"Efforts to combat HIV and AIDS were intensified in 2001. In its African partner countries, NORAD is actively involved in national programmes and in joint financing with the UN and others."



6

Health and education have the highest priority

Two important preconditions for development among the poorest people are that they are healthy and receive education. That is why NORAD focuses strongly on health and education projects, particularly for girls.

Access to basic social services is a prerequisite for social and economic development and more equitable distribution of wealth. Norway's goal is to ensure that at least 10 per cent of the total development assistance budget is spent on the health and education sectors respectively, and to gradually increase the allocation for education to 15 per cent. In 2001, 13.6 per cent of NORAD's bilateral budget was spent on education and 11.9 per cent was spent on health.

The goal of Norwegian development policy is to support basic social services, such as health and education, and to ensure that Norwegian assistance contributes towards a coherent approach to the health and education sectors. NORAD provides an increasing amount of assistance through national programmes whereby the recipient countries themselves coordinate Norway's contributions with those of other donors.

Health

If the poorest people are to be able to solve their own problems, the most important precondition is that they are healthy. The developing countries are facing serious challenges in their efforts to develop health services that include both prevention and treatment – and also reach the very poorest people.

Health is one of the highest priorities in Norwegian development cooperation. In Mozambique, Uganda, Malawi and Nicaragua, NORAD supports national health sector programmes, thereby helping to develop these countries' capacity for sector planning and financial management. In Mozambique, NORAD supports efforts to improve the availability of essential medicines and provides budget support for the provinces. In Malawi, Norway supports vaccination programmes, anti-HIV/AIDS programmes, projects to increase access to clean water in combination with stronger emphasis on hygiene education, projects to prevent the spread of tuberculosis and improved medical training for doctors. In 2001, as part of the effort to improve donor coherence, a unique form of cooperation

C If poor people are to be able to solve their problems themselves, the most important prerequisite is that they are healthy. The developing countries are facing serious challenges in their efforts to develop health services that include both prevention and treatment − and also reach the very poorest people.

Social development

was initiated between NORAD and the Swedish development directorate, SIDA, whereby all Swedish assistance is administered by Norway. NORAD also cooperates closely with SIDA in Uganda, where the two agencies provide joint assistance for Uganda's health sector programme.

In 2001 Norway contributed NOK 199.8 million to the Global Alliance for Vaccines and Immunizations (GAVI), where the private sector has joined forces with the authorities of developing countries to finance the vaccination of as many children as possible against infectious diseases. NORAD also provides funding for efforts to combat diseases such as tuberculosis, polio and HIV/AIDS.

Education

Education is a prerequisite for development in every area. NORAD is particularly concerned to support primary education, where the goal is to ensure that more children, particularly girls, complete their education.

Education is a priority area in most of NORAD's partner countries. In some of them, including Zambia and Tanzania, NORAD supports the countries' own long-term sector programmes for primary education.

In Bangladesh, too, education is a priority area, with special emphasis on basic education. Norwegian assistance is helping to increase the proportion of girls in lower secondary schools, improve training for primary and lower secondary school teachers and increase access to informal education.

In Zambia, Norway is supporting a reform of the educational system in cooperation with the authorities. The aim is for 90 per cent of all children to be registered in primary schools by 2008, for a corresponding increase in the number of children completing their education, and to double the level of educational achievement. Decentralization of the educational system has begun, and in the period 1999-2001 the number of teachers increased from 2,000 to 4,000. NORAD is also cooperating closely with the authorities in Tanzania. In 2001, there was already a clear rise in the number of pupils attending school as a result of a reduction in school fees, which will be totally eliminated from January 2002. NORAD is also one of the few donors contributing to higher education. The number of students at the universities in Dar es Salaam has doubled since 1996.





In Zambia an intensive campaign is in progress to provide information on HIV and AIDS. The goal is to communicate information to people in the places where they congregate, and to invite ordinary people to take part in dialogue on AIDS issues. Photo: Per Kr. Lunden/Sørvis





Photo: Mwanzo Millinga/Sørvis

Social development

From doomsday prophets to harbingers of hope

LUSAKA "The people working to combat AIDS at the Family Health Trust (FHT) used to be regarded as doomsday prophets, but as the epidemic has spread, they are increasingly being looked upon as harbingers of hope." Rosemary Zulu is project manager of FHT, a Zambian NGO supported by NORAD. She relates that when they initiated an outreach programme a few years ago they met with a great deal of opposition from local communities. People refused to accept that the HIV/AIDS epidemic was a reality right up until the time they saw children, parents, friends and relations dying in large numbers.

"We have helped to prevent the spread of HIV and AIDS. The people working for NGOs are key players in this effort," says Ms Zulu. She begins her day at the University Teaching Hospital (UTH) in Lusaka by reading documents and correspondence from the patient archives. She finds many people at the hospital whom she counsels and tries to help. Then she looks in her pigeonhole to see if the staff have left any messages for her about



Social development

people who need help. They may have learned that they are HIVpositive, or come to be tested.

Later, Rosemary Zulu visits patients who are either receiving treatment at UTH or other clinics, or recovering in their own homes. She encourages them not to lose hope.

Counselling gives hope

The outreach programme coordinated by Rosemary Zulu has about 700 clients, 75 per cent of whom are over the age of 20. Commenting on her charitable work, Ms Zulu says: "The situation isn't hopeless. People used to be very scared, but counselling has given them hope."

The FHT offers support, prevention and treatment. The organization provides practical assistance in the form of cornflour, soya beans, protein-rich supplements and cooking oil for AIDS patients. The preventive programme takes the form of awareness-raising seminars, where family members learn how to protect themselves from HIV infection when looking after sick patients, and where they are informed about and encouraged to use condoms. The FHT also buys simple medicines, which it distributes to patients to relieve the symptoms.

300 volunteers

The FHT has divided the capital into six zones, each of which has a health clinic with a qualified nurse. The organization has also trained about three hundred volunteers to help the nurses. The recruitment of volunteers in the local community has been highly successful and Ms Zulu believes that this is a promising sign that the programme will live on. Local volunteers have helped to

reduce the stigmatization associated with HIV and AIDS. "We have found that an increasing number of people come to be tested. Many come to be reassured about their situation before they get married or travel abroad to study," says Rosemary Zulu, referring to the breakthrough they have achieved in their information activities.

Information

At weekends, the FHT coordinator spends her free time visiting towns and villages in a van full of special equipment. Project Manager Prisca Chitomfwa relates that the van has become an important tool because it has a loudspeaker system, video and TV. First the FHT workers drive through the neighbourhood announcing over the loudspeakers that they are going to show a film. The people in these local communities are often starved of entertainment and guickly gather round. Then the film is shown, explaining how people become infected with HIV and AIDS and how to avoid infection. After that there is a talk-show and the audience is encouraged to participate by asking questions.

"The van, and the equipment it contains, is an excellent tool for mobilizing people. It attracts attention and lots of people come," relates Prisca Chitomfwa. "Our work is useful, too, because it encourages people to learn more about HIV."

The FHT programme also includes the CINDI (Children in Distress) Project, which aims to improve the quality of life for orphans. When CINDI was established a few years ago, the project looked after very few children. Due to the epidemic, however, the project has grown to an almost

unmanageable level. Project Manager John Munsanie explains that the organization has been forced to focus more and more on children who have lost their parents because of AIDS.

Can't cope with everyone

The project is currently responsible for approximately 24,000 children all over the country. CINDI has limited its activities to youngsters below the age of 20. "We can't cope with everyone. More children have been orphaned than we have the resources to care for," says Mr Munsanje.

According to the Central Statistical Organization, there were 961,344 orphans under the age of 20 in 1998 who had lost their mother, their father or both parents. The statistics show that in the same year, 44 per cent of all Zambian households were caring for orphans.

Thanks to the growing number of NGOs, the HIV/AIDS situation is not quite as aloomy as it may at first seem. Assistance for orphans, information activities and HIV testing have helped to raise awareness of the disease.

NORAD is one of the organizations that has been supporting the fight against AIDS for more than ten years and now intends to focus more on helping orphans. NORAD has been engaged in combating AIDS by cooperating with both the Zambian government and non-governmental organizations such as the Family Health Trust, Kara Counselling, the **Copperbelt Health Education** Programme (CHEP) and the Human Resources Trust.

Text:

Benedict Tembo and Newton Sibanda

More people using condoms in Bangladesh



Photo: Shahidul Alam/Drik

Sport against AIDS



Photo: Mwanzo Millinga/Sørvis

The occurrence of HIV and AIDS in Bangladesh is still regarded as being low. However, with widespread prostitution, increased use of syringes by drug addicts, a high degree of mobility within the country and a high level of international migration, Bangladesh is vulnerable to a spread of the disease. Norway is supporting two local NGOs working on anti-HIV and AIDS projects among young people, prostitutes and other vulnerable groups. The Bangladesh Women's Health Coalition works with female prostitutes. Studies carried out in 2001 show that, thanks to its efforts, 87 per cent of prostitutes working in brothels are aware of the danger of HIV/AIDS infection if they engage in unprotected sex. The use of condoms increased from 15 per cent reported in the last survey to 71 per cent in 2000.



Edusport is a Zambian sports and lifestyle organization for children and young people that combines participation in sporting activities with a holistic approach to the situation of children. The organization aims to develop positive ethical attitudes and values among children by encouraging them to participate in sport. Edusport also tries to change attitudes to HIV and AIDS. The organization communicates with the children at their own level and offers a variety of sports and personal development programmes. Edusport emphasizes that AIDS can be combated and seeks to counter the apathy that is widespread among young Zambians. The organization's members come from poor population groups and it has helped many children to a better life by providing advice and support for their families. Edusport cooperates with the Norwegian Football Association and has sent a girl's team to take part in the Norway Cup several times. Norway contributed NOK 402,000 to Edusport in 2001.

Education, training and new knowledge are giving orphans in Bangladesh the opportunity to work their way out of poverty. Photo: Sameera Huque/Drik





13

Social development

Drop-in centre for street children

In a dark corner of the biggest wholesale fruit and vegetable market in Dhaka, Bangladesh, Jalal, Chan Miah and their friends work all evening unloading green papayas. The boys work two to a truck and continue from sunset until the trucks are empty.

Jalal and Chan Miah are about thirteen years old. Neither of them lives with his parents and both work at the bazaar in the evenings. They spend their days at the "club", which is their name for the Karwan Bazaar Drop-in centre for Floating Children. The centre is run by the voluntary organization Aparajeyo Bangladesh and is supported by NORAD. It consists of a three-room apartment close to the bazaar where the street children can come to have a bath or wash, make their own meals, keep their valuables safe, rest or play with friends.

Jalal is a quiet boy with happy, sleepy eyes. "My parents couldn't feed me at home, so I took a boat to Dhaka. To start with, I sold used paper for recycling, and after a few months a friend brought me to Karwan Bazaar. I joined the club when it opened two years ago," relates Jalal.



Social development



Saves money

"Chan Miah, Kamal and I work together. We work up to four evenings a week and earn between 50 and 80 taka an evening (about one to one-and-a-half US dollars). Every time I earn some money, I save most of it in the club bank. Yesterday evening I earned 75 taka and saved 50. I have saved 6,830 taka altogether. My friend Kamal always ends up spending all his money," grins Jalal. "He doesn't come to the club so often."

"For Jalal, it is a big step to save almost 7,000 taka," says the centre's project manager, Mahmuur Rahman Dollar, enthusiastically. "The boys sleep outside under the stars and are always having to fight off pickpockets. Some of them are addicted to tobacco, sleeping tablets or marijuana, so by putting their money in the Children's Bank, they have more control over their spending, and their money is safe."

Chan Migh is another keen saver. He withdrew 3,000 taka of his savings two months ago to invest in a small orchard in his home town of Jinarai in the Kishorgonj district. "My uncle and aunt will look after the mango

and litchi trees I have planted." relates Chan Miah. "My mother lives on the outskirts of Dhaka. She works as a maid and looks after my two younger brothers. I visit them once a month."

Jalal dreams of saving the grand sum of 20,000 taka so that one day he can start a vegetable supply

business of his own. Chan Miah, who is more modest and reserved than his friend, wants to be a policeman or a doctor when he grows up. Although both boys have learned to spell and write their names at the centre, their prospects for higher education are limited. However, Aparajeyo Banaladesh runs another centre for older boys who have done well at the drop-in centre, where they can receive more education and training.


Text: Sameera Hugue/Drik

Schools for slum children



Photo: Per Kr. Lunden/Sørvis

PRAYAS is a non-governmental organization in India through which NORAD is providing assistance for informal primary education and vocational training and for the construction of a centre for homeless girls in Delhi's slums. According to official statistics, the slum population accounts for 37 per cent of Delhi's 9.5 million inhabitants. Only a small proportion of slum children go to school, and it is estimated that 80 per cent of them are working. PRAYAS' 35 centres for informal education reach several thousand children, and 70 per cent of the pupils are girls. A review carried out in 2000 concluded that an educational programme consisting of reading, writing, arithmetic, practical subjects and civics is useful for the children. In the longer term, the goal is for these children to enter the ordinary educational system. So far, one third of them have managed to do so.



Shely Akhtar's parents, Abdul Khaleg and Munni Begum, have been making brown paper bags ever since they came to Dhaka in 1989 when Shely was only one year old. Now she is a confident young girl of fourteen, who remembers when the family had to fight for survival.

"There are six people in our family three sisters, a brother and our parents. Our father has always wanted us to have the best possible education, but when I was nine he couldn't afford to pay the school fees any more."

"That was when a friend took me to the UCEP and the school they run close to where I live. Four and a half years later, I had completed my primary education and decided to study electronics here at the Dhaka Technical School (one of the UCEP's vocational training schools). Since I started classes here six months ago, I have even been called in to repair a neighbour's TV set!"

Shely's parents are determined that the sisters must go to school. "I want to give my daughters an education. I have to," says Munni Begum intensely, and her husband, Abdul Khaleg, has a great deal of faith in the UCEP. "All our daughters have attended the school here," he explains proudly. "Shely and her younger sisters are doing a two-year course in electronics, and Shely is also doing a computer course there."

Nazma Sultana, who is Shely's counsellor, believes the girls have a bright future ahead of them. "There are jobs for women here in the factories where they assemble televisions, cassette players and other electronic equipment. Many companies prefer our students, and girls from here have obtained jobs at places like Sony, Singer and Phillips,"

Social development





The Underprivileged Children's Education Programme (UCEP)

relates Nazma, who is herself an engineer with experience from working in the factories.

At the large, well-organized UCEP training centre, Shely and her friends work hard to learn about the components in a cassette player. "I want to work at the Singer factory when I leave here in eight months' time," says Shely with a smile. "That is what most of us want to do. If I do well, I may have my own shop one day."

The UCEP vocational training courses and the Aparajeyo Bangladesh programme for street children in Dhaka, Bangladesh, are supported by NORAD and other international donor organizations.

Text: Sameera Huque/Drik





The goal of the world community is to halve the number of people living in absolute poverty by 2015. Unless economic growth increases and the distribution of wealth is focused on poor people, this goal will not be achieved.

Economic development, the primary industries and trade are the main sources of value creation. Unless more wealth is generated and distributed among poor people, the world community cannot achieve its target of halving the percentage of people living in absolute poverty by 2015. It is through commercial activities that the developing countries will be able to create a sound economic basis for growth, employment and higher tax revenues. In most of NORAD's partner countries, agriculture and the other primary industries are the main source of gross national income, and most people are usually employed in the agricultural sector.

Many of Norway's partner countries are now introducing reforms with a view to facilitating private sector development and attracting international investment. Macro-economic stability, the development of legislation and regulations, investment in commercial activities and development of the necessary infrastructure are important elements in this type of reform policy.

NORAD supports measures to improve national operating parameters for business and industry. This means improving the physical, social and institutional infrastructure and introducing measures to improve predictability and reduce risk for investors.

Assistance for economic and private sector development is an important priority in Norway's cooperation with Uganda. The main focus is on energy, and future efforts will be concentrated on rural electrification and the implementation of Uganda's own private sector development programme.

In Sri Lanka, assistance for the productive sector and industrial and commercial cooperation are important elements of the cooperation programme. Since 1997, the main focus has been on job creation. In 2001 Sri Lanka was designated a pilot country for information and communication technology in development cooperation.

The goal of Norwegian assistance for the productive sector

C In Sri Lanka, assistance for the productive sector and industrial and commercial cooperation are important elements of the cooperation programme. Sri Lanka has a highly diversified private sector, ranging from agriculture and tea production to advanced technology.

Economic development

Growth for the poor

in Bangladesh is to increase employment and income growth among the poor sections of the population. The programmes focus particularly on rural areas and smaller towns, with special emphasis on small industry and assistance for electrification. Electricity is now available in 44 per cent of villages, compared with 20 per cent in 1990.

At the end of 2001, NORAD signed a new three-year budget support agreement with Malawi. Dialogue has been initiated with the Malawian authorities and with Norwegian and Swedish institutions on assistance for capacity building in the field of financial management. Sound financial management is an important prerequisite if Malawi is to improve the effectiveness of its government administration, monitor debt relief funds, formulate a national poverty reduction strategy and reduce the possibilities for waste and corruption in public budgets. In Mali, NORAD supports projects in the agricultural sector that aim to increase production by introducing more efficient cultivation methods, irrigation systems and seed types. In Madagascar there is focus on improving rural roads in order to improve transport systems in rural areas. Giving farmers better access to markets has proved to have a positive impact on production and earning potential.

Norway has entered into cooperation with the World Bank in Mozambique to support a human resource development programme for business and industry. Cooperation with Mozambique on the development of the electricity grid has helped to improve operating parameters for commercial enterprises in rural areas. In Nigeria, cooperation has been initiated between the Norwegian and Nigerian petroleum authorities.

Agriculture is a key industry in many partner countries, not least because it is the only source of income for the majority of poor people. In Nicaragua, projects supported by Norway in the field of agricultural advisory services and education are having beneficial results. The programmes have provided advice for several thousand farmers, smallholders and families on how to improve the quality and quantity of their production in an ecologically sustainable manner. Several evaluation reports in 2001 showed that this type of project has positive ripple-effects and is a highly effective way of combating poverty and vulnerability.



The goal of Norwegian assistance for the productive sector in developing countries is to promote employment and income growth among poor population groups. Photo: Mwanzo Millinga/Sørvis





19

Economic development

Monitoring road construction

In order to prevent corruption, NORAD is supporting external monitoring of a road project in Songwe-Tunduma, Tanzania. The cost of the monitoring programme is estimated to be NOK 300,000. The first phase, checking the procurement and contracting sections of the contracts for contractors and the construction management, was completed in August 2001.

NORAD 2 0 0 1

Student grants

NORAD's grant programme is helping to develop human resources in the public and private sectors and civil society in developing countries. In the countries covered by the programme, grants are advertised for courses in Norway leading to masters' degrees and diplomas in topics relevant to development. The expertise thus gained must be in demand, and it must be of long-term relevance. The courses are international and anyone may apply. Applicants are judged on the basis of academic criteria, but they are required to have work experience and to be employed. They must be guaranteed leave of absence and be able to return to their place of work after completing the course.

Peace, democracy and human rights



Rules of behaviour

Peace, democracy and equal rights for all citizens prevent uncertainty and the inequitable distribution of common resources.

Good governance is essential if governments are to provide basic social services and democratic rights for their populations, and predictable operating parameters for business and industry.

NORAD's efforts to promote peace, human rights and democracy are based on a report to the Norwegian parliament, published in 2000 and entitled "Focus on Human Dignity. A Plan of Action for Human Rights", which lays down the principles for stronger focus on human rights in development cooperation. 24.3 per cent of NORAD's total budget was allocated for this area in 2001.

NORAD's programmes particularly aim to promote respect for human rights, strengthen the rule of law, promote democratic development, reform public administration, contribute towards the formulation of a functioning economic policy, improve access to information, and encourage enlightened debate by cooperating with the media.

In 2001, the Norwegian embassy in Bangladesh completed two action plans, one for human rights and democracy and the other for good governance and anti-corruption efforts. A practical activity plan was subsequently produced to follow up this work. Assistance was provided for the preparation and implementation of the parliamentary elections, and dialogue was initiated with the office of the Auditor General.

Due to the increasingly serious political, economic and social crisis in Zimbabwe, a decision was made in August 2001 to freeze all government-to-government cooperation, and all development assistance for Zimbabwe is now channelled through non-governmental organizations. The Norwegian Government gives priority to promoting human rights and democracy and combating HIV and AIDS. Norwegian assistance has helped strengthen forces for change in Zimbabwean society. In 2001, the focus was on monitoring the human rights situation and media coverage, and on preparations for the presidential election in 2002. In this connection, NORAD supported voter education and the training of local observers. Assistance was also provided for victims of human rights abuse, mainly in the form of legal aid.

C In Zimbabwe the focus was on monitoring the human rights situation, media coverage and preparations for the presidential elections in 2002.

Peace, democracy and human rights

In Tanzania, the fight against corruption is one of the main challenges for Norwegian development cooperation. The embassy's anti-corruption plan was completed in 2001 and a systematic review of the entire aid portfolio has been initiated.

In Vietnam, Norway is cooperating on a programme to improve the management of public finances in order to increase transparency and accountability. Norway is also supporting a reform of Vietnam's public administration, which is a prerequisite for poverty reduction and further growth.

After many years of civil war, there are more land mines in Angola than in most other countries in the world. The Norwegian embassy has taken part in efforts to improve the coordination of de-mining activities and ensure that the Ottawa Agreement is followed up. In Mali, NORAD has supported the peace process in the northern areas through non-governmental organizations and through the UNDP, which has arranged peace and reconciliation meetings between the warring factions and organized a loan scheme for former soldiers in order to facilitate their re-integration into society and thus stabilize the situation. In 2001, assistance was also provided for the coming presidential and parliamentary elections.

In Pakistan, Norway provided assistance for the local elections in 2001. The Electoral Commission's organization of the local elections was satisfactory. In April 2001, the embassy updated its anti-corruption action plan, which was actively followed up. In autumn 2001 an agreement was signed with the ILO in Pakistan to provide assistance for the use of media in efforts to combat child labour. Through the human rights programme in Pakistan, central police authorities in all provinces have received human rights training. Students are currently completing a diploma course in human rights at the University of Peshawar.

In Guatemala there is strong focus on strengthening the rule of law and supporting reforms in the judicial sector. The programmes for the prosecuting authority and the Supreme Court have had positive results and have also served an important purpose as pilot projects for other donors. In 2001, assistance for the judicial sector was expanded to include free legal aid for the indigenous population in the highlands, the training of lawyers from indigenous backgrounds, and work on integrating the common law of the Mayan people into the official legal system.



Clearer rules on land ownership are giving poor people opportunities for long-term investment and loans. Women in particular are often excluded from the opportunity to own land.

Photo: Per Kr. Lunden/Sørvis





23

Peace, democracy and human rights

The right to land in South Africa

In South Africa, NORAD is supporting efforts to strengthen human rights and democratic development. Assistance is provided for a number of different organizations and academic institutions working to promote human rights on the basis of national and international legislation. The programme is testing a rights-based approach to development. One example is the cooperation between the Norwegian College of Agriculture and the University of the Western Cape in the field of land reform. The programme is administered by the Institute for Human Rights in Oslo, which cooperates with several South African institutions.

NORAD 2 0 0 1

Learning their own language

The rights of indigenous peoples have high priority in efforts to support the peace process in Guatemala. Norway is engaged in strategic cooperation with UNICEF on a bilingual educational programme for indigenous people, with particular focus on girls. The programme is directly linked to the country's educational reform programme. Norway supports the linguistic organization OKMA, which is standardizing the Mayan languages by compiling dictionaries and grammars, and has also been commissioned by the Ministry of Education to prepare material for training teachers in the Mayan languages.

Women and gender equality



Women are the mainstay of society

Women are an important target group in NORAD's development cooperation. Efforts to promote gender equality take place at many levels, from agricultural training and health education to the training of journalists and the development of legislation that does not favour men.

Women are an important target group, and development assistance is provided both through special projects targeting women and by integrating the gender perspective into all development cooperation. The women's perspective is particularly important in the health and education sectors. In 2001, NORAD's assistance for women and gender equality accounted for 27.6 per cent of NORAD's bilateral budget.

NORAD supports partner countries' efforts to meet their obligations under the UN Convention on the Elimination of All Forms of Discrimination against Women and the UN World Conference on Women in Beijing, and to follow them up by producing national action plans. In Zambia, Malawi, Bangladesh and Pakistan, assistance has been provided for women's organizations that have played an active role in changing attitudes and raising awareness of the authorities' responsibilities.

Awareness of women's rights is regarded as being extremely important if women are to be able to influence political processes and their own development. Particularly in connection with projects to promote good governance in the southern African region, such as decentralization and local government projects, NORAD has focused on this area and initiated processes for analysis and the sharing of experience with other institutions and organizations working in this field. In Guatemala there has been emphasis on women's participation in democratization processes and on human resource development programmes for women in political parties. In Pakistan, NORAD has supported processes in connection with quotas for women in local elections, and in Bangladesh there has been emphasis on training women local councillors. In Mozambique NORAD is supporting a media project, one of the goals of which is to strengthen the position of women in the media.

C While NORAD supports special projects that target women, focus on promoting women's possibilities of choice and rights is integrated into all Norway's development cooperation.

Women and gender equality

In the health sector, and particularly in the field of HIV and AIDS, the women's perspective is especially important, for example in connection with sexual information programmes in Zimbabwe and Malawi and a reproductive health project in Mozambique. In general, there has been emphasis on human resource development for women, including the training of female doctors, for example in Malawi.

The importance of women in the agricultural sector is often overlooked, and in NORAD's programmes for this sector in countries such as Ethiopia, Tanzania and Nicaragua there has therefore been emphasis on the special needs of women and, not least, their potential.

Education is a sector where NORAD has been particularly aware of the gender dimension. There has been emphasis on increasing the quantity and quality of education, and focus on adapting education to the needs of girls by training more women teachers and providing the necessary physical facilities, such as separate latrines.

A large proportion of employment in NORAD's partner countries is in the informal sector. This is where we find the majority of poor people and a large number of women. Training and advisory services for women on market and credit opportunities have made an important contribution towards improving the financial and social situation of women in countries such as Bangladesh, India, Guatemala and Nicaragua. Several of the agricultural advisory programmes in Nicaragua have been highly successful in strengthening the position of women.

In 2001 NORAD continued its efforts to improve expertise in the field of women's rights and increase focus on the role of legislation in giving women opportunities to participate in processes that affect a country's social and economic development. Cooperation between the Department of Women's Law at the University of Oslo and the universities of Harare and Peshawar on a diploma course in women's law has played an important role in this respect.

In its cooperation with authorities and non-governmental organizations in partner countries, NORAD will contribute towards intensified efforts to combat female circumcision. NORAD can provide resources, expertise and ideas, but the work must be done by the people concerned – by local women, men and leaders with the courage to challenge tradition.





Women and gender equality



Improving the financial situation of women

In India, NORAD is supporting a programme to improve the financial situation of poor women living under the poverty line. These women come from both urban and rural areas, many are low-caste and some come from indigenous population groups. A large proportion of them are widows. The aim is to improve these women's socio-economic status by giving them an education and vocational training so that they can support themselves. The Indian authorities have now taken over the programme and most of the financing is provided by the state. The programme model is based on close cooperation between government authorities and regional NGOs.



Women and gender equality



Combating violence

Combating trafficking in human beings

Trafficking in women and children is the result of many factors, including poverty, population pressure, attitudes to women and children, and the demand for workers and prostitutes on the international market. In order to reduce trade in human beings, we must raise awareness of the reasons for and consequences of these activities. The Association for Community Development (ACD) has mobilised the populations of vulnerable areas to form village committees and link them to police districts. The ACD has also targeted particularly vulnerable groups. These efforts have produced good results and other organizations now intend to adopt the ACD model. In 2001 Salima Sarvar, head of the ACD, won the prestigious Anti Slavery International Award for her efforts to combat trafficking in women and children in the Rajshahi district. NOK 1.3 million was allocated to the ACD in 2001.

against women



Photo: Paal F. Salvesen/Sørvis

The Intrafamiliar Violence project has played an important role in putting the problem of violence against women in Central America on the agenda. Norway and Sweden have been working with the Pan American Health Organization (PAHO) since 1990. With funding from NORAD and the Swedish development directorate, SIDA, PAHO was able to start work on the project, which focuses on an area regarded as being a priority health problem. The project team has developed a model for the health sector's contribution towards combating violence against women that has gradually been adopted by other Latin-American countries. The project is now included in PAHO's ordinary budgets. NORAD's and SIDA's support therefore started a process that has gradually begun to run under its own steam.

Improving health services with solar energy



Mwanzo Millinaa/Sørvi

New talents in Tanzania



Photo: Per Kr. Lunden/Sørvis

Women and gender equality

Since 1997, Norway has been supporting a project called Solar Energy for Rural Health Units, which installs solar panels at rural health clinics. The solar panels provide light and enough electricity to run refrigerators to keep vaccines cool. The aim of the project is to install 300 solar panels in rural health clinics, and Norway is providing funding for 150 of them. Phase 1, which will soon be completed, consists of installing solar panels in six clinics in each province. Responsibility for the project rests with Mozambique's Ministry of Health. The second phase of the project aims to improve coordination between the various departments of the Ministry that are involved and to train health personnel, who have little experience of using technical equipment. Norway provides NOK 40 million to support this project.



The establishment of the Tanzania Culture Trust Fund has opened a window of hope for support for many artists and culture actors countrywide. Mfuko wa Utamaduni supports different sectors from performing art via cultural heritage to film and multi-media. The funds are contributed by various donors, NORAD among others. The funds are put in one basket and utilised according to the stipulated guidelines. In 2001 the Trust received a total of 229 applications and granted funding to some 115 projects reaching a total of 7 regions in the country. The aim of the Trust is to strengthen the culture sector in the country including the promotion of new talents. Mfuko has further arranged basic management and book keeping courses for the beneficiaries, in order to promote professionalism among artists and cultural workers.



30

The poor are the hardest hit

The most serious global environmental problems today are associated with climate change, the loss of biological diversity and the degradation of ecological systems.

Today's most serious global environmental problems are linked to climate change, the loss of biological diversity and the degradation of ecological systems. NORAD supports measures that contribute towards long-term, responsible management of natural resources, including the development of sustainable production systems in the fishing, agricultural and forestry industries. It is also important to promote environmentally sound energy management, efficient use of energy, environmentally sound energy sources and measures to promote cleaner production processes. In 2001, 26.1 per cent of NORAD's bilateral budget was spent on projects and programmes in the field of environmental and natural resource management.

As an oil-producing nation, Norway has considerable expertise in the field of regulation, legislation and production in the petroleum sector and several countries are requesting development cooperation in this area. In Angola, NORAD is providing assistance for institutional development in the Petroleum Ministry. This programme aims to improve national management of oil and gas resources and contribute towards optimizing production and national revenues. Environmental challenges related to oil and gas production were discussed with the Nigerian environmental authorities in 2001.

Fishery development is another sector where Norwegian expertise is in demand. Through the Nansen Programme, Norway has contributed towards the development of research and management expertise in South Africa, Namibia and Angola. For several years, NORAD has also supported the development of a fishery inspectorate in Namibia. Today, illegal fishing has been more or less eradicated and Namibia has the capacity to monitor and exploit its own resources. In Mozambique, NORAD has primarily provided institutional assistance for the Ministry of Fisheries.

C Fishery development is one of the sectors where Norwegian expertise is in demand. Assistance also includes legislation and regulation of marine resources.

Environmental and natural resource management

In Zambia the authorities are now half way through the second phase of an industrial pollution project supported by NORAD.

In Tanzania NORAD has supported the preparation of a national strategy and action plan for biological diversity. A review of the programme was largely positive.

Cooperation with Nepal in the energy sector has involved a broad range of Norwegian players, including nongovernmental organizations, government agencies and private companies. Norway has supported institutional and human resource development in connection with environmental impact assessments of hydropower projects, the establishment of reporting and research companies, further education in the hydropower and electricity supply sector, the development of hydropower stations and technical assistance for hydropower companies. In 2001, the Khimiti I power station produced 60 MW of electricity for the national grid, thereby increasing national electricity production by almost 25 per cent.

A new four-year programme of environmental cooperation with Indonesia, which began in November 2001, largely entails institutional cooperation between the Norwegian Directorate for Nature Management, the Indonesian Ministry of the Environment and Norwegian environmental institutions. In China, too, development cooperation is largely focused on institutional cooperation between Norwegian and Chinese environmental institutions. In 2001, the programme included environmental monitoring of air and water pollution, environmental statistics, acid rain, conservation of the cultural heritage and fishery management.

Water is a scarce resource in the Palestinian Area. Norway is the only country providing assistance for institutional development at the central level in the water sector.



Nepal needs to upgrade its water supply and Norway is providing assistance for a comprehensive water project in the Kathmandu Valley. Photo: Per Kr. Lunden/Sørvis



Environmental and natural resource management

More water for Kathmandu



The objective of the Melamchi Water Supply Project in the Kathmandu Valley in Nepal is to improve water supplies and sanitation at a socially acceptable cost. Water will be led from the Melamchi Valley, north-east of Kathmandu through a 26 kilometrelong tunnel. Norway is financing the planning of the tunnel component, including roads, electricity supplies, social development projects in the Melamchi Valley and a preventive environmental programme. NOK 70 million has been allocated for the planning process. Norway will also contribute NOK 223 million towards financing the tunnel. The project is still at the planning stage. Construction of the tunnel is planned to begin in 2003. So far, approximately NOK 52 million has been disbursed for this project.





Photo: Anne-Lise Langøy

Old fortress, new discovery

In the breathtaking mountains of Pakistan's Northern Areas, you find the majestetic 700 year old Baltit Fort of the Hunza Valley. NORAD has partially funded the restoration of the fort. The repairing and restoration required considerable support and manpower from the local population of Karimabad. Old building methods had to be revived, local building materials had to be collected, and a great deal organisational work, involvement and planning had to be done. Gradually the restoration work connected to the Baltit Fort led to a growing awareness among the villagers that their skills and newly rediscovered competence also could be utilised in improving their own village.



Photo: Dominic Sansoni/Drik

Oil in Vietnam

In 2001, Norway signed a new agreement with Petrovietnam for Phase 2 of an environment and safety programme in the petroleum sector. The objective is to prevent environmental degradation and accidents in the oil and gas sector. Petrovietnam is now better equipped to take charge of safety and environmental monitoring.

Statistics

The following statistical presentation of Norwegian development assistance is divided into two sections. The first part concerns development assistance that is channeled through NORAD. The second part shows all Norwegian development assistance that is administered both by NORAD and the Ministry of Foreign Affairs.

Both NORAD and the Ministry of Foreign Affairs use a variety of channels for Norwegian development assistance. In addition to government to government development assistance, support is provided through NGOs, the private sector, UN organizations and development banks. In the following tables and overviews, these channels are described as bilateral, multi-bilateral or multilateral development assistance. In this context, the concepts mean the following:

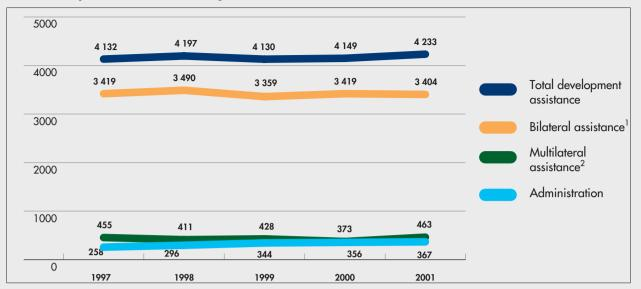
- Bilateral: Two-way development assistance to a region or a country that is provided from government to government or through NGOs, the private sector or other channels.
- Multi-bilateral: Earmarked resources administered by UN organizations or development banks.
- Multilateral: General assistance to UN organizations or development banks.

Statistics

Photo: Rune Larsen/Sørvis



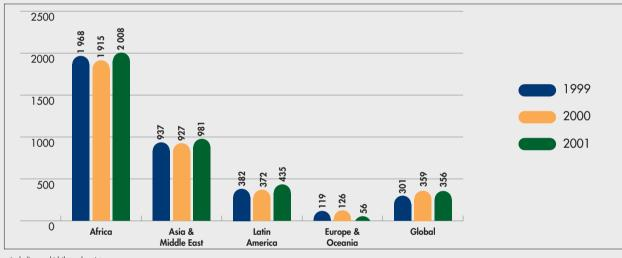
Total development assistance through NORAD, 1997-2001 (NOK million)



1) Includes only pure bilateral assistance, i.e. not bilateral assistance through multilateral organizations (multi-bilateral assistance).

2) Includes multi-bilateral assistance.

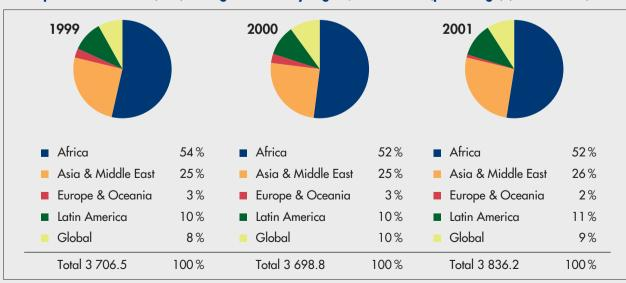
Development assistance¹ (net²) through NORAD by region, 1999-2001 (NOK million)



1) Including multi-bilateral assistance.

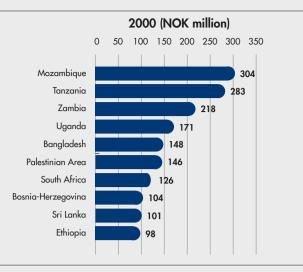
2) From 2001, net and gross assistance are identical for NORAD. Income from loan repayments is no longer managed by NORAD but transferred to NORFUND (which comes under the Ministry of Foreign Affairs' budget).

Development assistance¹ (net²) through NORAD by region, 1999-2001 (percentage) (NOK million)

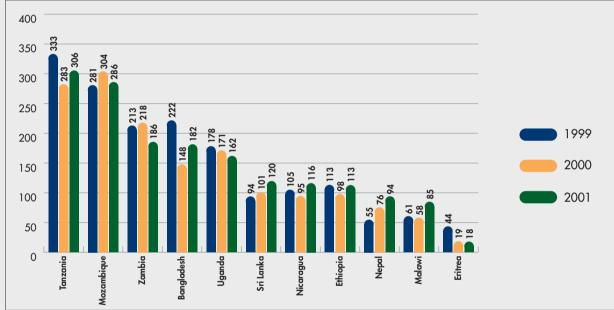


1) Including multi-bilateral assistance.

2) From 2001, net and gross assistance are identical for NORAD. Income from loan repayments is no longer managed by NORAD but transferred to NORFUND (which comes under the Ministry of Foreign Affairs' budget).

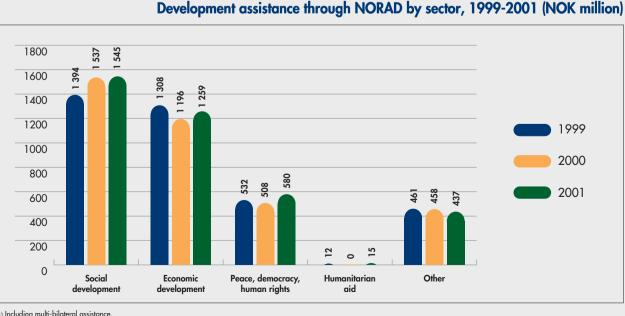


Development assistance through NORAD for priority countries, 1999-2001 (NOK million)

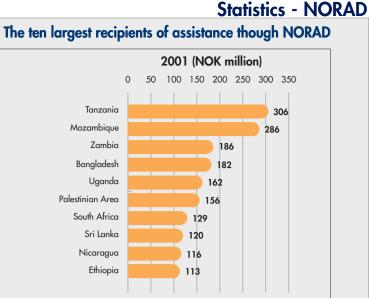


1) Including multi-bilateral assistance.

2) From 2001, net and gross assistance are identical for NORAD. Income from loan repayments is no longer managed by NORAD but transferred to NORFUND (which comes under the Ministry of Foreign Affairs' budget).

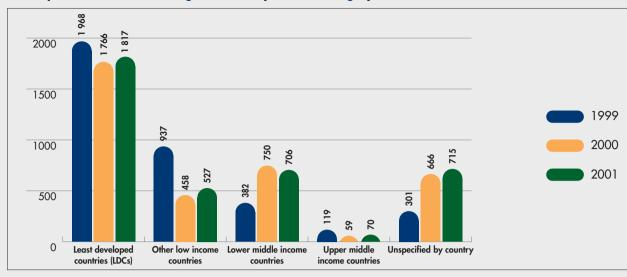


1) Including multi-bilateral assistance





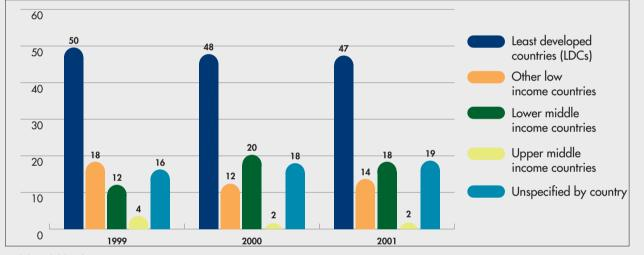
Development assistance through NORAD by income category, 1999-2001 (NOK million)



1) Including multi-bilateral assistance.

of increasing international contraction contraction of the second cont

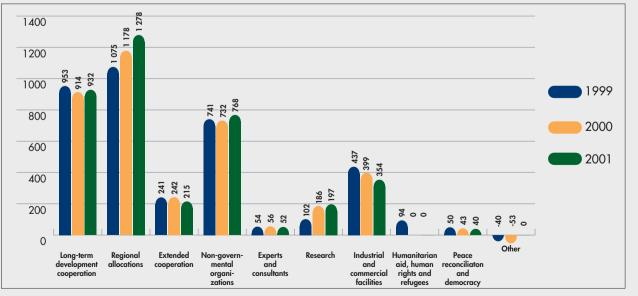
Development assistance through NORAD by income category, 1999-2001 (percentage)



1) Including multi-bilateral assistance.

of including including associated associated associated as a second associated asso associated ass

Bilateral¹ assistance² through NORAD by budget item, 1999-2001 (NOK million)



1) Including multi-bilateral assistance.

2. From 2001, net and gross assistance are identical for NORAD. Income from loan repayments is no longer managed by NORAD but transferred to NORFUND (which comes under the Ministry of Foreign Affairs' budget).

Development assistance¹ through NORAD by region, country and budget item, 2001 (NOK 1000)

| | Long-term development | Regional allocation | NGOs | Industrial and commercial facilities | Research and human resource development | Extended cooperation | Experts and consultants | Peace, reconcilition and democracy | Total |
|--------------------------------|--------------------------|------------------------|---------|---|--|-------------------------|-------------------------|---|-----------|
| AFRICA | | | | | | | | | |
| Angola | | 88 433 | 3 726 | 349 | | | 938 | | 93 446 |
| Botswana | | 29 674 | 638 | 350 | 1 720 | | | | 32 382 |
| Burundi | | 575 | 3 412 | | | | | | 3 987 |
| Cameroon | | | 3 312 | | 2 050 | | | | 5 362 |
| Cape Verde | | | 67 | 1 416 | | | | | 1 483 |
| Chad | | | 882 | | | | | | 882 |
| Congo (Dem. Rep.) ² | | 3 962 | 947 | | | | | | 4 909 |
| Egypt | | 5 825 | 550 | 1 068 | | 266 | | | 7 708 |
| Equatorial Guinea | | | 360 | | | | | | 360 |
| lvory Coast | | | 1 411 | | | | | | 1 411 |
| Eritrea | 1 800 | 6 339 | 9 962 | | 5 | 43 | | | 18 149 |
| Ethiopia | 25 000 | 54 622 | 21 536 | 2 300 | 7 071 | 2 000 | 575 | | 113 104 |
| Gambia | | 418 | 1 399 | | | | | | 1 817 |
| Ghana | | | 824 | | 2 363 | | | | 3 187 |
| Guinea-Bissau | | | 160 | | | | | | 160 |
| Kenya | 93 | 7 849 | 9 096 | | | | | | 17 038 |
| Lesotho | | | 2 354 | | | | | | 2 354 |
| Liberia | | | 3 059 | | | | | | 3 059 |
| Madagascar | | 33 244 | 1 613 | | | | 99 | | 34 956 |
| Malawi | 41 994 | 14 144 | 2 319 | 25 701 | | 514 | 420 | | 85 093 |
| Mali | | 36 999 | 18 587 | 1 696 | 2 837 | | | | 60 1 20 |
| Mauretania | | | 3 763 | | | | | | 3 763 |
| Mauritius | | | 115 | | | | | | 115 |
| Mozambique | 189 903 | 73 067 | 11 955 | 237 | 2 496 | 7 260 | 1 319 | | 286 238 |
| Namibia | 1 | 26 995 | 609 | 2 967 | 1 506 | | 131 | | 32 208 |
| Niger | | 3 237 | 6 459 | | | | | | 9 696 |
| Nigeria | | 5 000 | 802 | | | | | | 5 802 |
| Rwanda | | 1 260 | 8 399 | | | | | | 9 660 |
| Senegal | | | 10 071 | | | | | | 10 071 |
| Seychelles | | | | | | 120 | | | 120 |
| Sierra Leone | | | 1 623 | | | | | | 1 623 |
| Somalia | | 5 803 | 6 888 | | | | | | 12 691 |
| Sudan | | 27 741 | 6 529 | | | | | | 34 270 |
| Swaziland | | 570 | 339 | | | | | | 909 |
| South Africa | | 98 109 | 12 671 | 2 973 | 14 470 | 471 | 406 | | 129 101 |
| Tanzania | 179 758 | 72 068 | 8 667 | 37 221 | 7 582 | | 321 | | 305 616 |
| Uganda | 75 000 | 42 587 | 26 668 | 9 108 | 7 800 | | 915 | | 162 077 |
| Zambia | 89 995 | 75 955 | 2 064 | 16 113 | 550 | | 984 | | 185 661 |
| Zimbabwe | | 69 084 | 10 627 | 1 513 | 4 837 | 1 919 | 682 | | 88 662 |
| Africa unspecified | | 114 690 | 41 078 | 48 053 | 15 775 | 18 327 | 505 | | 238 428 |
| Total Africa | 603 544 | 898 252 | 245 544 | 151 063 | 71 064 | 30 918 | 7 294 | | 2 007 679 |
| ASIA AND MIDDLE EAST | | | | | | | | | |
| Afghanistan | | 597 | 16 278 | | | | | | 16 874 |
| Azerbaijan | | | 2 753 | 292 | | 690 | | | 3 734 |
| Bangladesh | 139 925 | 17 879 | 16 135 | 4 195 | 525 | 1 600 | 1 341 | | 181 601 |
| Bhutan | | 1 380 | 881 | 2 | 3 414 | | | | 5 676 |
| Burma | | | 361 | | | | | | 361 |
| Cambodia | | 23 242 | 10 618 | 8 898 | | | 83 | | 42 841 |
| China | | 686 | 11 561 | 6 132 | 9 982 | 23 644 | 365 | | 52 370 |
| East Timor | | 23 550 | 500 | | 617 | 2 000 | | | 26 667 |
| India | | 19 764 | 24 072 | 742 | 739 | 20 400 | 655 | | 66 372 |
| Indonesia | | 4 300 | 6 822 | 233 | 789 | 3 211 | 141 | | 15 496 |
| Jordan | | | 924 | | | | | | 924 |
| Laos | | 15 776 | 5 099 | 12 771 | | 5 760 | | | 39 406 |
| Lebanon | | | 5 768 | | | | | | 5 768 |
| Malaysia | | | 1 677 | | | | | | 1 677 |

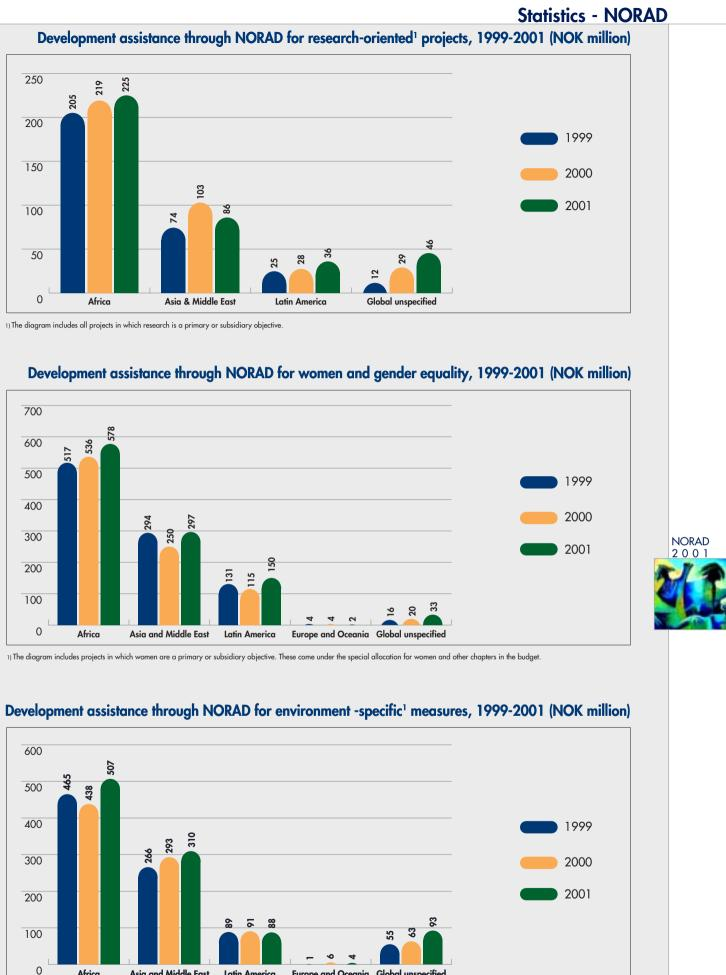
Statistics - NORAD

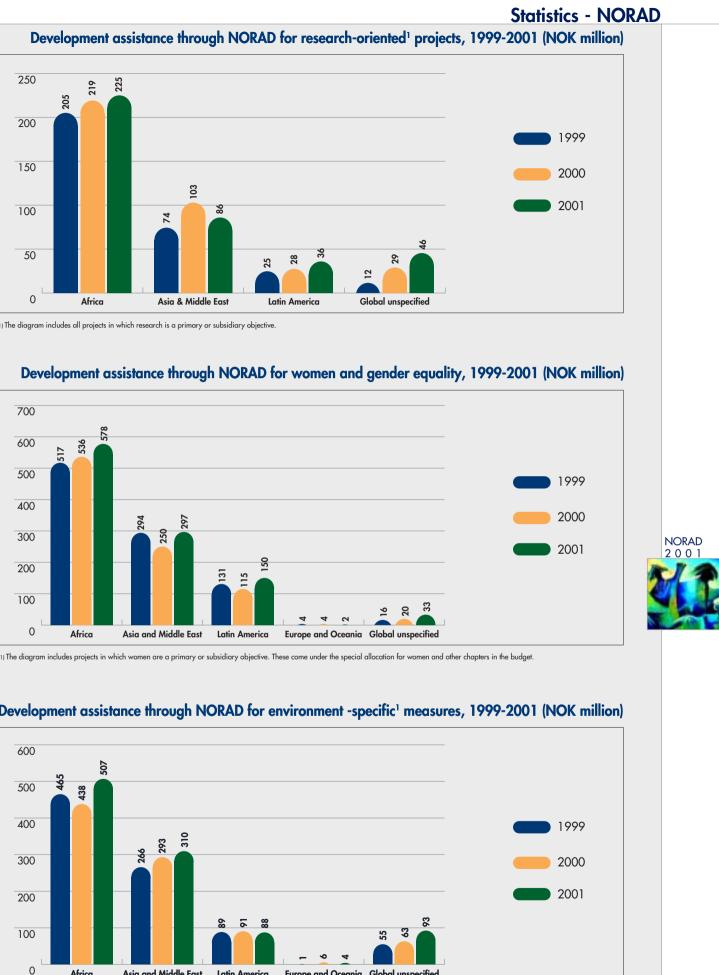
Development assistance¹ through NORAD by region, country and budget item, 2001 (NOK 1000)

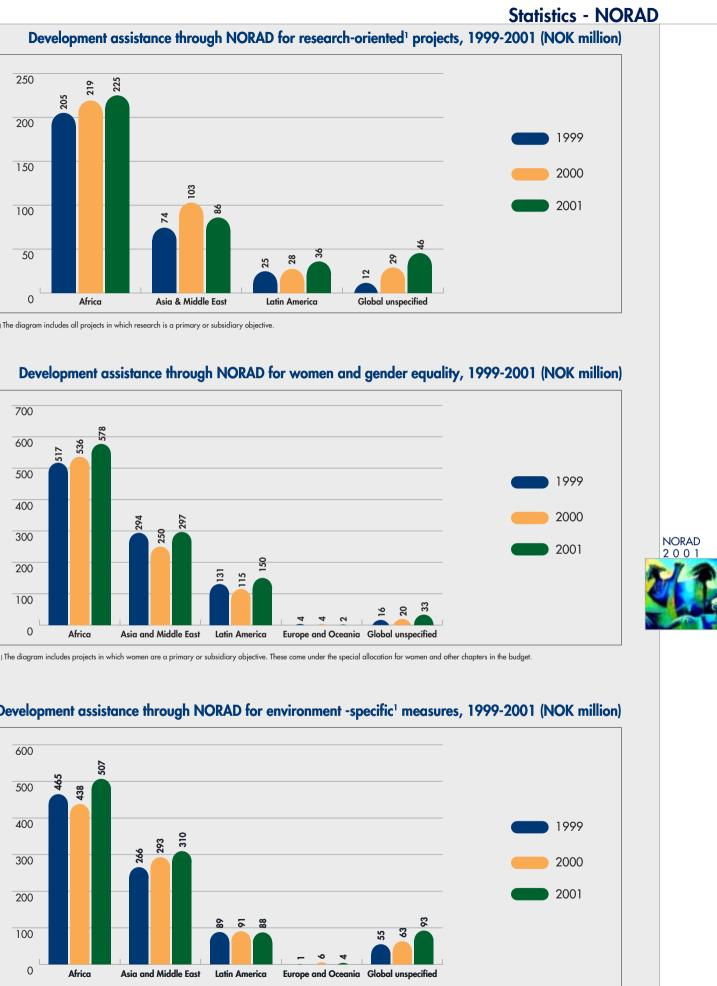
| | | | | Industrial | Research | | | Peace, | |
|------------------------------|-------------|------------|---------|------------|-------------|-------------|-------------|---------------|-----------|
| | | | | and | and human | | | reconcilition | |
| | Long-term | Regional | | commercial | resource | Extended | Experts and | and | |
| | development | allocation | NGOs | facilities | development | cooperation | consultants | democracy | Total |
| ASIA AND MIDDLE EAST | | | | | | | | | |
| Maldives | | | | 89 | | | | | 89 |
| Mongolia | | 1 529 | 5 693 | | | 4 500 | | | 11 722 |
| Nepal | 39 991 | 11 403 | 16 038 | 21 760 | 4 400 | | 616 | | 94 208 |
| Pakistan | | 18 105 | 10 385 | | | 8 200 | 333 | | 37 023 |
| Palestinian Area | 93 898 | 3 384 | 24 757 | 25 400 | 4 713 | 2 688 | 1 302 | | 156 141 |
| Philippines | | | 7 051 | 1 292 | 3 651 | | | | 11 993 |
| Sri Lanka | 30 116 | 35 029 | 16 632 | 35 134 | 571 | 1 974 | 473 | | 119 929 |
| Syria | | | | | 1 206 | | | | 1 206 |
| Thailand | | | 956 | 214 | | | | | 1 170 |
| Turkmenistan | | | | 200 | | | | | 200 |
| Vietnam | | 26 572 | 3 815 | 224 | 12 067 | 6 015 | 362 | | 49 054 |
| Yemen | | | 302 | | | | | | 302 |
| Asia unspecified | | 12 825 | 8 338 | 243 | 3 136 | 13 876 | 191 | | 38 609 |
| Total Asia and Middle East | 303 930 | 216 019 | 197 414 | 117 821 | 45 810 | 94 559 | 5 861 | | 981 414 |
| | | | | | | | | | |
| latin America | | | | | | | | | |
| Argentina | | | 125 | | | | | | 125 |
| Barbados | | | - 67 | | | | | | - 67 |
| Belize | | | 284 | | | | | | 284 |
| Bolivia | | | 27 907 | | | | | | 27 907 |
| Brazil | | 918 | 19 854 | | | | | | 20 772 |
| Chile | | 2 793 | 3 553 | | | | | | 6 346 |
| Colombia | | 9 300 | 6 166 | | | | | | 15 466 |
| Costa Rica | | | 538 | 3 | 3 062 | | | | 3 603 |
| Cuba | | 7 304 | 4 164 | | | | | | 11 468 |
| Dominican Republic | | | 1 738 | 634 | | | | | 2 372 |
| Ecuador | | 8 001 | 15 214 | | | | | | 23 215 |
| El Salvador | | 4 701 | 2 378 | | | | | | 7 079 |
| Guatemala | | 52 353 | 30 675 | | 4 330 | 23 | 46 | | 87 428 |
| Haiti | | | 752 | | | | - | | 752 |
| Honduras | | 3 767 | 4 026 | 8 988 | | | | | 16 781 |
| Jamaica | | 0,0, | 2 1 50 | 0,00 | | | | | 2 150 |
| Mexico | | | 2 624 | | | | | | 2 624 |
| Nicaragua | 29 940 | 20 292 | 39 415 | 20 171 | 2 505 | 3 329 | 673 | | 116 326 |
| Paraguay | 27 740 | 20 272 | 5 070 | 713 | 2 303 | 0.027 | 0/0 | | 5 783 |
| Peru | | | 11 398 | 710 | | | | | 11 398 |
| Uruguay | | | 11370 | | | | | | 11370 |
| America unspecified | | 31 461 | 12 977 | 9 862 | 2 400 | 16 395 | 76 | | 73 171 |
| Total Latin America | 29 940 | 140 891 | 191 055 | 40 371 | 12 298 | 19 748 | 795 | | 435 098 |
| | | | | | | | | | |
| EUROPE | | | | | | | | | |
| Albania | | | | 135 | | | | | 135 |
| Bosnia-Herzegovina | | | | 16 667 | | | 44 | 16 253 | 32 964 |
| Macedonia (FYROM) | | | | 1 281 | | | | 10 832 | 12 114 |
| Former Yugoslavia, unspecifi | ed | | | 89 | | | | 8 698 | 8 787 |
| Europe unspecified | | | | | | | 114 | | 114 |
| Total Europe | | | | 18 172 | | | 158 | 35 783 | 54 113 |
| OCEANIA | | | | | | | | | |
| Fiji Islands | | | 174 | | | | | | 174 |
| Papua New Guinea | | | 1 265 | | | | | | 1 265 |
| Total Oceania | | | 1 439 | | | | | | 1 439 |
| Global unspecified | - 5 164 | 23 053 | 132 282 | 26 661 | 67 731 | 69 778 | 38 291 | 3 843 | 356 475 |
| Total | 932 250 | 1 278 215 | 767 734 | 354 089 | 196 903 | 215 003 | 52 399 | 39 626 | 3 836 219 |

1) Includes multi-bilateral assistance.

2) Former Zaire.







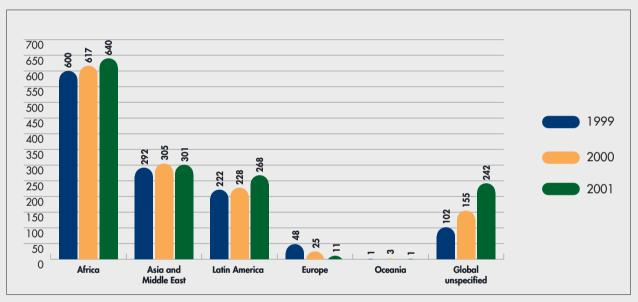
1) The diagram includes all projects in which the environment is a primary or subsidiary objective. These come under the special allocation for the environment and environmental assistance through other chapters in the budget.

Development assistance through non-governmental organizations¹, 1992-2001 (NOK million)



1) Includes assistance for Norwegian, local, regional and international NGOs, research foundations and research institutions through all NORAD's allocations.

Development assistance provided by NORAD through non-governmental organizations, 1999-2001 (NOK million)



1) Includes assistance for Norwegian, local, regional and international NGOs, research foundations and research institutions through all NORAD's allocations.

The ten Norwegian NGOs receiving most NORAD funds, 2001 (NOK 1000)

| Norwegian Church Aid | 182 528 |
|-------------------------------|---------|
| Norwegian People's Aid | 154 215 |
| Save the Children | 109 022 |
| Atlas Alliance | 49 945 |
| Norwegian Red Cross | 43 800 |
| CARE Norway | 43 667 |
| Stromme Foundation | 34 888 |
| Development Fund | 30 500 |
| Norwegian Refugee Council | 28 141 |
| Norwegian Missionary Alliance | 28 113 |
| Total ten largest recipients | 704 819 |

| AFRICA | 1999 | 2000 | 2001 | ASIA | 1999 | 2000 | 200 |
|---------------------------------|-------------|-------------|-------------|------------------------------|--------|--------|-------|
| Angola | 50.8 | 44.9 | 41.6 | Mongolia | 5.4 | 5.8 | 5.7 |
| Botswana | 7.8 | 8.4 | 8.1 | Nepal | 21.5 | 17.5 | 18. |
| Burkina Faso | 0.7 | 0.2 | | Palestinian Area | 38.0 | 35.3 | 33.0 |
| Burundi | 2.3 | 4.1 | 4.0 | Pakistan | 17.1 | 19.7 | 24.2 |
| Cameroon | 2.8 | 2.8 | 3.3 | Philipines | 7.9 | 8.5 | 7. |
| Cape Verde | 0.2 | 0.2 | 0.1 | Sri Lanka | 33.2 | 34.2 | 36.7 |
| Central African Republic | 0.1 | 0.2 | •••• | Syria | 1.2 | 3.0 | 1.1 |
| Chad | 1.3 | 0.9 | 0.9 | Thailand | 1.5 | 1.3 | 1.0 |
| Congo (Dem. Rep.) ²⁾ | 4.7 | 4.8 | 4.9 | Vietnam | 11.1 | 10.0 | 7.0 |
| Egypt | 1.2 | 0.5 | 1.6 | Yemen | | 10.0 | 0.3 |
| Eritrea | 8.9 | 8.6 | 16.1 | Asia unspecified | 14.7 | 19.1 | 12.0 |
| Ethiopia | 83.6 | 70.4 | 62.1 | Total Asia | 292.0 | 305.0 | 301.4 |
| Equatorial Guinea | 0.3 | 0.3 | 02.1 | | 272.0 | 303.0 | 501.4 |
| Gambia | 1.7 | 1.7 | 1.8 | LATIN AMERICA | | | |
| | | | | | 0.1 | 0.1 | 0 |
| Ghana | 3.2 | 1.0 | 0.8 | Argentina | 0.1 | 0.1 | 0. |
| Guinea-Bissau | 0.2 | 0.1 | 0.2 | Barbados Belize | 0.6 | 0.5 | -0. |
| vory Coast | | 0.8 | 1.4 | | 24.0 | 0.5 | 0.3 |
| Kenya | 14.3 | 15.6 | 17.0 | Bolivia | 26.9 | 24.6 | 27. |
| esotho | 1.7 | 1.7 | 2.4 | Brazil | 14.9 | 15.3 | 19. |
| iberia | 2.5 | 2.4 | 3.1 | Chile | 3.9 | 3.7 | 6. |
| Madagascar | 13.4 | 11.0 | 10.0 | Colombia | 4.1 | 4.9 | 15. |
| Malawi | 1.5 | 2.8 | 4.2 | Costa Rica | 0.6 | 3.2 | 0. |
| Mali | 44.7 | 41.0 | 39.9 | Cuba | 5.5 | 6.8 | 8. |
| Mauretania | 3.1 | 3.3 | 3.8 | Dominican Republic | 1.8 | 1.8 | 2. |
| Mauritius | 0.2 | 0.1 | 0.1 | Ecuador | 13.7 | 15.1 | 23. |
| Mozambique | 51.3 | 47.1 | 43.8 | El Salvador | 7.1 | 6.8 | 4.8 |
| Namibia | 13.6 | 12.7 | 9.7 | Guatemala | 38.5 | 37.7 | 38.3 |
| Niger | 6.3 | 4.0 | 9.7 | Haiti | 0.4 | 0.6 | 0.8 |
| Nigeria | 0.3 | 0.3 | 0.8 | Honduras | 7.3 | 6.8 | 5.3 |
| Rwanda | 2.2 | 1.4 | 9.7 | Jamaica | 2.8 | 3.1 | 2. |
| Senegal | 9.5 | 2.8 | 10.1 | Mexico | 3.4 | 3.7 | 2.0 |
| Seychelles | 0.0 | | 0.1 | Nicaragua | 42.7 | 44,7 | 57.3 |
| Sierra Leone | 2.9 | 1.5 | 1.6 | Paraguay | 5.2 | 4.7 | 4.9 |
| Somalia | 10.0 | 8.5 | 12.7 | Peru | 11.8 | 9.8 | 10.1 |
| South Africa | 47.2 | 60.6 | 47.6 | Uruguay | 0.4 | 0.2 | 0. |
| Sudan | 19.1 | 43.5 | 33.1 | Central America, unspecified | 19.7 | 25.0 | 25.4 |
| Swaziland | 0.8 | 0.9 | 0.9 | South America, unspecified | 1.6 | 8.3 | 12. |
| Tanzania | 26.9 | 25.8 | 24.5 | Total Latin America | 221.9 | 228.2 | 267. |
| Tunisia | | 0.9 | | | | | |
| Jganda | 38.0 | 32.6 | 39.7 | | | | |
| Zambia | 38.6 | 60.7 | 58.0 | OCEANIA | | | |
| Zimbabwe | 28.1 | 27.0 | 43.1 | Fiji Islands | 0.2 | 0.9 | 0.2 |
| Sub-Sahara, unspecified | 12.7 | 8.6 | 16.3 | Papua New Guinea | 1.2 | 1.6 | 1.3 |
| Africa unspecified | 41.0 | 50.5 | 51.4 | Total Oceania | 1.4 | 2.5 | 1.4 |
| lotal Africa | 600.4 | 616.8 | 640.4 | | | | |
| | | | | | | | |
| ASIA | | | | EUROPE | | | |
| Afghanistan | 6.4 | 5.4 | 16.9 | Bosnia-Herzegovina | 41.5 | 18.2 | 9. |
| Azerbaijan | 1.2 | 3.4 | 3.4 | Former Yugoslavia | 6.7 | 6.6 | 2. |
| Bangladesh | 29.3 | 32.5 | 26.4 | Europe unspecified | 0.7 | 0.3 | 2. |
| Bhutan | 0.5 | 0.6 | 0.9 | Total Europe | 48.3 | 25.1 | 11. |
| Burma | 0.5 | 0.5 | 0.7 | | -0.0 | 23.1 | |
| Cambodia | 26.2 | 23.7 | 18.1 | Total Global unspecified | 102.2 | 154.9 | 242. |
| China | 17.0 | 23.7 | 20.7 | Total | 1266.1 | 1332.4 | 1464. |
| | 17.0 | 21.0 | | | 1200.1 | 1332.4 | 1404. |
| East Timor | 24.5 | 20.0 | 7.1 | | | | |
| ndia | 34.5 | 32.0 | 30.3 | | | | |
| ndonesia | 5.6 | 8.3 | 7.7 | | | | |
| lordan | 0.9 | 0.2 | 0.9 | | | | |
| | | | | | | | |
| .aos .ebanon | 12.0 5.0 | 14.9 6.3 | 13.8 5.8 | | | | |

2) Former Zaire.

NORAD 2001

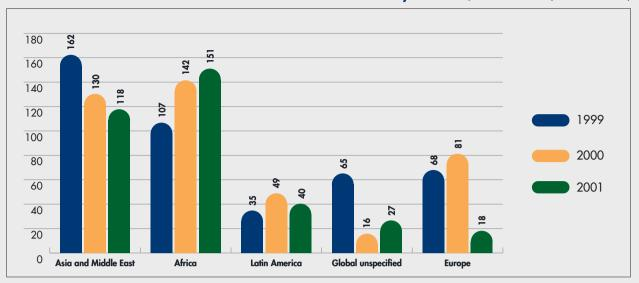
Statistics - NORAD

Specific industrial and commercial facilities¹ by region and country, 2001² (NOK 1000)

Industrial and commercial facilities by continent, 1999-2001 (NOK million)

| | ent agreements | Parallel financing | Mixed credits | Export/import | Tota |
|-------------------------------|----------------|--------------------|---------------|---------------|---------|
| AFRICA | | | | | |
| Angola | | 349 | | | 349 |
| Botswana | 350 | | | | 350 |
| Cape Verde | 1 416 | | | | 1 416 |
| Egypt | 1 002 | | | 66 | 1 068 |
| Ethiopia | | 2 300 | | | 2 300 |
| Malawi | 201 | 25 000 | | 500 | 25 701 |
| Mali | | | | 1 696 | 1 696 |
| Mozambique | 111 | 126 | | | 237 |
| Namibia | 478 | | | 2 489 | 2 967 |
| South Africa | 2 442 | | | 531 | 2 973 |
| Tanzania | 976 | 34 745 | | 1 500 | 37 221 |
| Uganda | 242 | 8 866 | | | 9 108 |
| Zambia | 292 | 15 789 | | 31 | 16 113 |
| Zimbabwe | 101 | 1 412 | | | 1 513 |
| Sub-Sahara, unspecified | 147 | 42 836 | | | 42 984 |
| Africa unspecified | 69 | 5 000 | | | 5 069 |
| Total Africa | | 136 423 | | 6 812 | 151 063 |
| ASIA | 7 828 | 130 423 | | 0 012 | 131.063 |
| | 000 | | | | 000 |
| Azerbaijan | 292 | | | | 292 |
| Bangladesh | 290 | | | 3 905 | 4 195 |
| Bhutan | 2 | | | | 2 |
| Cambodia | 220 | 8 678 | | | 8 898 |
| China | 5 482 | | | 650 | 6 132 |
| India | 376 | | | 366 | 742 |
| Indonesia | 149 | | | 85 | 233 |
| Laos | | 12 621 | | 150 | 12 771 |
| Maldives | | | | 89 | 89 |
| Nepal | 6 213 | 15 511 | | 36 | 21 760 |
| Philippines | 1 226 | | | 66 | 1 292 |
| Sri Lanka | 5 811 | 21 186 | | 8 137 | 35 134 |
| Thailand | 105 | | | 109 | 214 |
| Turkmenistan | | | | 200 | 200 |
| Vietnam | 75 | | | 149 | 200 |
| Asia unspecified | 36 | | | 207 | 243 |
| Total Asia | 20 277 | 57 997 | | 14 148 | 92 421 |
| | 20 2/7 | 5/ 44/ | | 14 140 | 92 421 |
| EUROPE | 105 | | | | 100 |
| Albania | 135 | | | | 135 |
| Bosnia-Herzegovina | 2 133 | 14 450 | | 84 | 16 667 |
| Macedonia (FYROM) | 502 | | | 780 | 1 281 |
| Former Yugoslavia unspecified | 89 | | | | 89 |
| Total Europe | 2 859 | 14 450 | | 863 | 18 172 |
| MIDDLE EAST | | | | | |
| Palestinian Area | | 25 400 | | | 25 400 |
| Total Middle East | | 25 400 | | | 25 400 |
| LATIN AMERICA | | | | | |
| Costa Rica | 3 | | | | 3 |
| Dominican Republic | 421 | | | 213 | 634 |
| Honduras | | | 8 988 | | 8 988 |
| Nicaragua | 1 396 | 18 775 | | | 20 171 |
| Paraguay | 713 | | | | 713 |
| Central America unspecified | 990 | | | | 990 |
| America unspecified | 770 | 8 872 | | | 8 872 |
| Total Latin America | 3 523 | 27 646 | 8 988 | 213 | 40 371 |
| | 3 523 | 27 040 | 0 700 | 213 | 40 37 1 |
| | | | | | |
| Total Global unspecified | 7 179 | 11 235 | | 8 248 | 26 661 |

1) The industrial and Ocommercial facilities include Chapter 0157. 2) The industrial and commercial facilities were reorganized between 2000 and 2001. The table is therefore different from last year's table.



1) The industrial and commercial facilities include Chapter 0157 in the state budget.

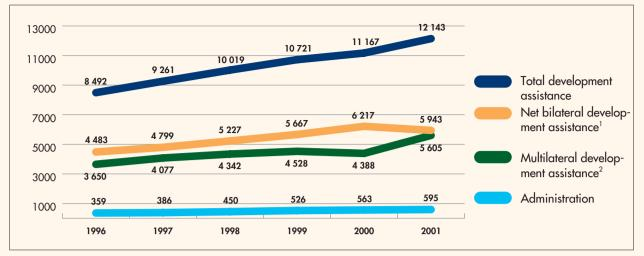
| AFRIKA | Children | Refugees | Women | Indigenous population | Disabled | ASIA AND MIDDLE EAST | Children | Refugees | Women | Indigenous population | Disabled |
|--------------------------------|-----------------|----------|----------------|--------------------------|----------|-----------------------------------|----------|----------|-------------------|--------------------------|----------|
| Angola | 50 910 | 19 684 | 52 520 | | 10 000 | Indonesia | | | | 1 312 | |
| Botswana | 30 7 10 | 17 004 | 369 | 2 675 | 126 | Laos | 5 514 | | 1 932 | 4 301 | |
| Burundi | 575 | 575 | 575 | 20/3 | 120 | Lebanon | 176 | 85 | 1752 | 4 301 | |
| Cameroon | 1 567 | 5/5 | 1 736 | 620 | | Malaysia | 170 | 00 | 729 | 729 | |
| Congo (Dem. Rep.) ¹ | 4 299 | | 4 314 | 020 | | Mongolia | 3 154 | | 5 266 | , _, | |
| Egypt | 42// | | 1 038 | | | Nepal | 37 301 | | 22 811 | 11 107 | 5 524 |
| Eritrea | 848 | 898 | 3 193 | 195 | 3 443 | Pakistan | 7 821 | 1 834 | 19 343 | 6 120 | 863 |
| Ethiopia | 46 572 | 070 | 33 313 | 175 | 2 335 | Palestinian Area | 32 950 | 4 559 | 34 719 | 0120 | 4 858 |
| Ghana | 644 | | 644 | | 443 | Philippines | 4 033 | 444 | 4 556 | | 3 173 |
| Ivory Coast | 1 088 | | 1 088 | | 440 | Sri Lanka | 5 117 | 14 235 | 2 1 3 4 | | 1 690 |
| Kenya | 8 580 | | 15 109 | | 339 | Vietnam | 10 261 | 14 200 | 4 042 | 220 | 73 |
| Lesotho | 0.000 | | 1 170 | | 1 202 | Asia unspecified | 20 | | 984 | 220 | /0 |
| Liberia | 1 949 | | 11/0 | | 1 202 | Total Asia and Middle East | 275 791 | 30 131 | 268 293 | 54 017 | 32 167 |
| Madagascar | 8 976 | | 265 | | | LATIN AMERICA | 2/3//1 | 00 101 | 200 270 | 34 017 | 02 10/ |
| Malawi | 5 809 | | 14 990 | | 659 | Argentina | 125 | | 125 | | |
| Mali | 535 | 1 020 | 19 235 | | 037 | Bolivia | 13 091 | | 12 986 | 12 648 | 352 |
| Mauretania | 555 | 642 | 17 200 | | | Brazil | 7 090 | | 6 6 59 | 15 884 | 552 |
| Mozambique | 27 466 | 763 | 30 707 | | 38 598 | Chile | 873 | | 0.027 | 2 002 | |
| Namibia | 4 371 | 700 | 30707 | | 158 | Colombia | 409 | 9 300 | 350 | 2 002 | |
| Niger | 4 37 1 | | 9 406 | | 150 | Costa Rica | 407 | 7 300 | 550 | 538 | |
| Nigeria | 5 428 | | 428 | | | Cuba | 170 | | 456 | 550 | 348 |
| Rwanda | 3 304 | | 2 455 | 212 | | Dominican Republic | 170 | | 296 | | 040 |
| Senegal | 5 504 | 400 | 400 | 212 | 400 | Ecuador | | | 17 416 | 11 549 | |
| Sierra Leone | | 1 272 | 1 272 | | 400 | El Salvador | 2 331 | | 3 878 | 11 347 | 339 |
| Somalia | 3 600 | 1 27 2 | 3 620 | | 6 467 | Guatemala | 28 649 | 19 651 | 37 029 | 47 187 | 1 644 |
| Sudan | 4 318 | 6 958 | 3 424 | | 1 396 | Haiti | 20 047 | 17 001 | 752 | 4/ 10/ | 1 044 |
| Swaziland | 570 | 0 7 30 | 3 424 | | 1 370 | Honduras | 3 640 | | 3 550 | 4 052 | |
| South Africa | 32 738 | | 26 686 | 12 027 | 4 547 | Jamaica | 5 040 | | 5 550 | 4 052 | 903 |
| Tanzania | 6 624 | | 20 000 | 12 02/ | 1 202 | Mexico | 2 029 | | 2 300 | 324 | 703 |
| Tchad | 30 | | 174 | | 1 202 | Nicaragua | 36 734 | | 44 375 | 5 526 | 3 876 |
| Uganda | 17 327 | 4 700 | 36 092 | 932 | 8 206 | Paraguay | 1 360 | | 44 37 3 | 3 840 | 281 |
| Zambia | 65 912 | 339 | 64 848 | /52 | 100 | Peru | 3 898 | | 5 696 | 3 976 | 201 |
| Zimbabwe | 26 771 | 254 | 32 562 | 4 273 | 2 291 | Uruguay | 5 070 | | 5070 | 3770 | 114 |
| Sub-Sahara, unspecified | 671 | 2.54 | 6 829 | 4 27 3 | 2 2/1 | Central America unspecified | 585 | | 4 1 5 2 | | 779 |
| Africa unspecified | 15 194 | 85 | 36 659 | 5 704 | 5 060 | America unspecified | 339 | | 5 057 | 339 | |
| Total Africa | 346 678 | | 427 321 | 26 639 | 86 971 | Total Latin America | 101 322 | 29 051 | 145 075 | | 8 637 |
| ASIA AND MIDDLE EAST | 540 07 0 | 37 370 | 427 321 | 20 037 | 00 77 1 | OCEANIA | 101 322 | 20 731 | 145 075 | 107 000 | 0 037 |
| Afghanistan | 8 722 | | 9 233 | | 878 | Fiji Islands | 174 | | 174 | | |
| Azerbaijan | 828 | | / 200 | 828 | 0/0 | Papua New Guinea | 174 | | 1 244 | 1 244 | |
| Bangladesh | 90 917 | | 104 968 | 788 | 4 1 3 6 | Total Oceania | 174 | | 1 418 | 1 244 | |
| Bangladesn Burma | 70 917 | | 104 968 | / 08 | 4 1 3 0 | EUROPE | 174 | | 1418 | 1 244 | |
| Burma Bhutan | | | 00 | | 881 | Bosnia-Herzegovina | 3 300 | 1 000 | 450 | | 850 |
| Cambodia | 16 146 | 8 845 | 5 800 | | 2 139 | ŭ | 1 800 | 7 108 | 450 3 019 | | 650 |
| | 6 927 | 0 845 | | 470 | | Former Yugoslavia unspecified | | | | | 850 |
| China Fact Times | | | 3 187 | 478 | 6 410 | Total Europe | 5 100 | 8 108 | 3 469 | 10 770 | |
| East Timor India | 1 400 44 505 | 129 | 2 550 | 20.11.4 | 1 541 | Total Global unspecified Total | 55 083 | 9 361 | 35 823 881 398 | | 10 258 |
| 1) Former Zaire. | 44 505 | 129 | 45 959 | 28 114 | 1 341 | IOIGI | 7 04 148 | 114 141 | 001 378 | 202 544 | 130 002 |

Statistics - NORAD

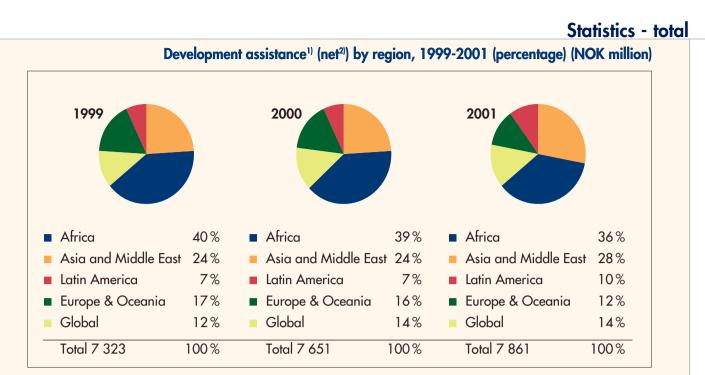
Development assistance through NORAD by main target group, 2001 (NOK 1000)



Total Norwegian development assistance, 1996-2001 (NOK million)



1) Includes only pure bilateral assistance, i.e. not bilater al assistance through multilateral agencies (multi-bilateral assistance). 2) Includes multi-bilateral assistance.



Includes multi-bilateral assistance.
 Loan repayments deducted.

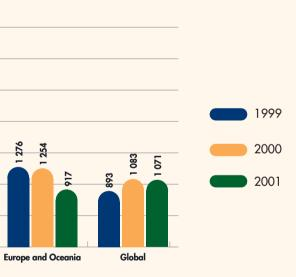
Development assistance¹ (net²) by region, 1999-2001 (NOK million)


Total Norwegian development assistance as a percentage of GDP, 1996-2001 (NOK million)



3500 3000 2500 2000 1500 0 Africa Asia and Middle East Latin America

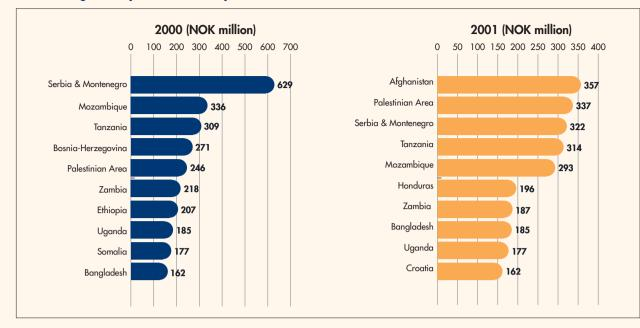
Includes multi-bilateral assistance
 Loan repayments deducted.



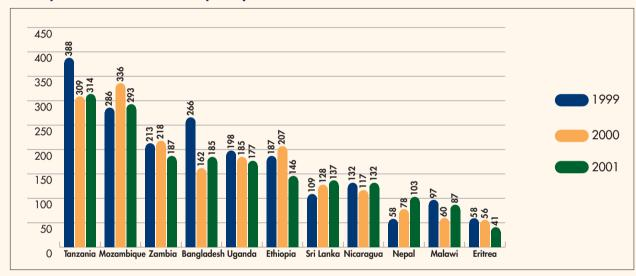


Statistics - total

The ten largest recipients of development assistance (net) in 2000 and 2001 (NOK million)

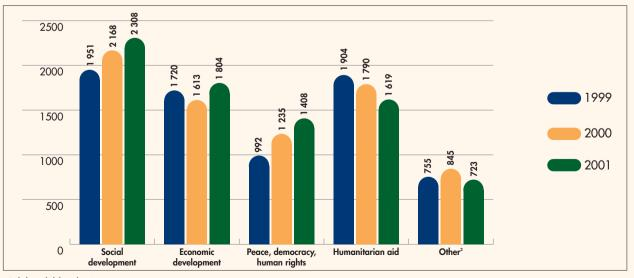


Development assistance¹ (net) to priority countries, 1999-2001 (NOK million)



1) Includes multi-bilateral assistance.

Bilateral assistance¹ (net) by priority area in 1999-2001 (NOK million)

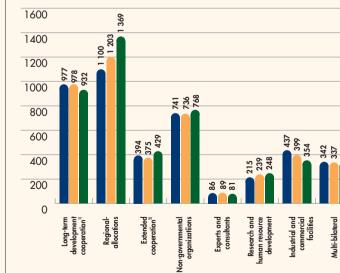


1) Includes multi-bilateral assistance.

2) "Other" comprises the DAC main sectors 410 (Environment), 420 (Projects for women) and 998 (Unspecified). These are general measures that cannot be ascribed to a specific priority area. Income from loan repayments is also included here.

| | | Asia and | Latin | | | Global | |
|---|-----------|-------------|---------|---------|---------|-------------|-----------|
| Budget item | Africa | Middle East | America | Europe | Oceania | unspecified | Total |
| NORAD | | | | | | | |
| Long-term development | 603 544 | 303 930 | 29 940 | | | - 5 164 | 932 250 |
| Regional allocations | 898 252 | 216 019 | 140 891 | | | 23 053 | 1 278 215 |
| Non governmental organizations | 245 544 | 197 414 | 191 055 | | 1 439 | 132 282 | 767 734 |
| Industrial and commercial facilities | 151 063 | 117 821 | 40 371 | 18 172 | | 26 661 | 354 089 |
| Research and human resource development | 71 064 | 45 810 | 12 298 | | | 67 731 | 196 903 |
| Extended cooperation | 30 918 | 94 559 | 19 748 | | | 69 778 | 215 003 |
| Experts and consultants | 7 294 | 5 861 | 795 | 158 | | 38 291 | 52 399 |
| Peace, reconciliation, democracy | | | | 35 783 | | 3 843 | 39 626 |
| Total | 2 007 679 | 981 414 | 435 098 | 54 113 | 1 439 | 356 475 | 3 836 219 |
| MINISTRY OF FOREIGN AFFAIRS | | | | | | | |
| Long-term development | | 41 | | | | | 41 |
| Regional allocation | | 90 832 | | | | - 171 | 90 660 |
| Research and human resource development | 6 255 | 3 634 | 260 | | | 40 875 | 51 024 |
| Extended cooperation | 40 918 | 14 276 | 2 433 | 400 | | 156 233 | 214 260 |
| Experts and consultants | 1 311 | 178 | 26 | | | 27 052 | 28 566 |
| Humanitarian aid, human rights and refugees | 551 323 | 655 395 | 100 459 | 445 | | 173 376 | 1 480 998 |
| Multi-bilateral assistance | 85 583 | 35 656 | 37 662 | | | 180 742 | 339 644 |
| Multilateral assistance | 67 200 | 10 000 | | | | 42 861 | 120 061 |
| Debt relief | | | 178 772 | | | 8 740 | 187 512 |
| Peace, reconciliation, democracy | 15 675 | 126 395 | 18 487 | 601 431 | | 55 576 | 817 564 |
| NORFUND | 19 832 | 21 949 | 9 009 | 6 509 | | 4 1 1 7 | 61 413 |
| Loan instalments | | | | | | - 39 460 | - 39 460 |
| Other ² | 124 137 | 230 445 | 1 169 | 252 102 | 155 | 64 653 | 672 662 |
| Total | 912 233 | 1 188 801 | 348 273 | 860 887 | 155 | 714 595 | 4 024 945 |
| Total bilateral assistance | 2 919 912 | 2 170 215 | 783 371 | 915 001 | 1 594 | 1 071 070 | 7 861 164 |

1) Includes bilateral and multi-bilateral assistance. 2) Includes information activities and the allocation for culture, women and environment




1) Includes Fredskorpset.

2) Extended cooperation includes the allocation for culture, women and environment, and information activities 3) "Other" in 2001 includes assistance for refugees in Norway (NOK 607.7 million), NORFUND (NOK 61.4 million), earmarked programmes under multilateral allocations (NOK 120.1 million) and general contributions to international NGOs (NOK 65 million).

Statistics - total

Development assistance¹ by region and budget item, 2001 (NOK 1 000)



195 1999 2000 2001 Debt relief Other³

Development assistance by budget item, 1999-2001 (NOK million)


Statistics - total

Development cooperation by region, country and budget item, 2001 (NOK 1000)

| Long-term development cooreition | Regional allocation | NGOs | Industrial and commercial facilities | Research and human resource development | Extended cooperation ² | Experts and consultants | Humanitarian aid, human rights and refugees | Peace, reconcili- ation and democracy | Multi-bilateral assistance | Debt relief | Loan instalments | NORFUND | Other ³ | Total |
|--|------------------------|---------|--|---|--------------------------------------|----------------------------|--|---|-------------------------------|-------------|---------------------|---------|--------------------|-----------|
| AFRICA | | | | | | | | | | | | | | |
| Algeria | | | | | | | | | | | | | 18 969 | 18 969 |
| Angola | 88 433 | 3 726 | 349 | | | 938 | 61 415 | | 1 403 | | | 153 | 700 | 157 116 |
| Benin | | | | | | | | | 838 | | | | 78 | 916 |
| Botswana | 29 674 | 638 | 350 | 1 720 | 232 | | | | | | | | | 32 614 |
| Burkina Faso | | | | | | | | | 2 321 | | | | 78 | 2 398 |
| Burundi | 575 | 3 412 | | | | | 45 208 | | | | | | 1 665 | 50 860 |
| Cameroon | | 3 312 | | 2 050 | 50 | | | | 1 778 | | | | 1 455 | 8 645 |
| Cape Verde | | 67 | 1 416 | | | | | | | | | | | 1 483 |
| Chad | | 882 | | | | | | | | | | | | 882 |
| Congo | | | | | | | 1 849 | | | | | | 1 166 | 3 015 |
| Congo (Dem. Rep.)⁴ | 3 962 | 947 | | 297 | | | 29 557 | | | | | | | 34 764 |
| Djibouti | | | | | | | | | | | | | 78 | 78 |
| Egypt | 5 825 | 550 | 1 068 | | 407 | | | | | | | | 389 | 8 238 |
| Equatorial Guinea | | 360 | | | | | | | | | | | | 360 |
| Ivory Coast | | 1 411 | | | | | | | 716 | | | | | 2 127 |
| Eritrea 1 800 | 6 339 | 9 962 | | 5 | 81 | 200 | 14 866 | | | | | | 7 634 | 40 888 |
| Ethiopia 25 000 | | 21 536 | 2 300 | 7 688 | 2 504 | 575 | 19 441 | | 2 022 | | | | 10 417 | 146 105 |
| Gambia | 418 | 1 399 | | | | 2.0 | | 176 | | | | | 155 | 2 149 |
| Ghana | 410 | 824 | | 3 451 | 46 | | | 175 | 447 | | | | 78 | 4 846 |
| Guinea | | 524 | | 0.101 | | | 26 853 | | , | | | | 311 | 27 164 |
| Guinea-Bissau | | 160 | | | | | 20 000 | | | | | | 511 | 160 |
| Kenya 93 | 3 7 849 | 9 096 | | | 328 | | 13 612 | | | | | 770 | 4 571 | 36 319 |
| Lesotho | , 7047 | 2 354 | | | 520 | | 13 012 | | | | | //0 | 4 37 1 | 2 354 |
| Liberia | | 3 059 | | | | | 2 521 | | | | | | 233 | 5 814 |
| | 33 244 | 1 613 | | | 50 | 99 | 2 969 | | | | | | 233 | 37 975 |
| Madagascar Malawi 41 994 | | | 25 701 | | 744 | 420 | | | 074 | | | | | 86 699 |
| | | 2 319 | | 0.007 | /44 | 420 | 500 | | 876 | | | | 70 | |
| Mali | 36 999 | 18 587 | 1 696 | 2 837 | | | | | 321 | | | | 78 752 | 60 518 |
| Marocco | | 2 7/2 | | 68 | | | | | | | | | 732 | 820 |
| Mauretania | | 3 763 | | | | | | | | | | 5 500 | | 3 763 |
| Mauritius | 72.077 | 115 | 007 | 2.407 | 7 220 | 1 210 | 4 405 | | 070 | | | 5 508 | | 5 623 |
| Mozambique 189 903 | | 11 955 | 237 | 2 496 | 7 320 | 1 319 | 4 495 | | 270 | | | 2 160 | 000 | 293 223 |
| Namibia | | 609 | 2 967 | 1 506 | 934 | 131 | 2 500 | | | | | | 233 | 33 375 |
| Niger | 3 237 | 6 459 | | 15/ | 10 300 | 0.15 | 3 500 | | | | | | 155 | 23 651 |
| Nigeria | 5 000 | 802 | | 156 | 936 | 345 | 1 094 | | | | | | 1 399 | 9 733 |
| Rwanda | 1 260 | | | | | | 7 688 | | | | | | 933 | 18 281 |
| Senegal | | 10 071 | | | 26 | | | | | | | | | 10 097 |
| Seychelles | | | | | 120 | | | | | | | | | 120 |
| Sierra Leone | | 1 623 | | | | | 81 371 | | | | | | 933 | 83 927 |
| Somalia | 5 803 | 6 888 | | | | | 25 874 | 5 000 | | | | | 67 714 | 111 278 |
| Sudan | 27 741 | 6 529 | | | 141 | | 75 764 | | | | | | 7 565 | 117 740 |
| Swaziland | 570 | 339 | | | | | | | | | | | | 909 |
| South Africa | 98 109 | 12 671 | 2 973 | 14 552 | 14 933 | 406 | 8 733 | | | | | | 371 | 152 750 |
| Tanzania 179 758 | 3 72 068 | 8 667 | 37 221 | 8 023 | 2 101 | 321 | 2 000 | | 1 270 | | | 2 700 | 33 | 314 161 |
| Тодо | | | | | | | | 350 | | | | | | 350 |
| Tunisia | | | | | | | | | 210 | | | | 78 | 288 |
| Uganda 75 000 | | 26 668 | 9 108 | 8 106 | 663 | 915 | 8 511 | 149 | 5 000 | | | 135 | 577 | 177 419 |
| Zambia 89 99 | | 2 064 | 16 113 | 550 | 158 | 984 | | | 449 | | | 845 | | 187 113 |
| Zimbabwe | 69 084 | 10 627 | 1 513 | 4 837 | 2 534 | 682 | 1 583 | | 910 | | | | | 91 770 |
| North Sahara unspec. | | | | | | | | | | | | | 25 | 25 |
| Sub Sahara unspec. | 43 475 | 4 643 | 42 984 | | 18 920 | 215 | 1 146 | | | | | | | 111 382 |
| Africa unspecified | 71 215 | 36 436 | 5 069 | 18 975 | 8 307 | 1 055 | 110 773 | 10 000 | 66 754 | | | 7 561 | 62 514 | 398 659 |
| Total Africa 603 54 | 898 252 | 245 544 | 151 063 | 77 319 | 71 836 | 8 605 | 551 323 | 15 675 | 85 583 | | | 19 832 | 191 337 | 2 919 912 |
| ASIA | | | | | | | | | | | | | | |
| Afghanistan | 597 | 16 278 | | | 34 | | 293 546 | 532 | 9 000 | | | | 37 090 | 357 076 |
| Armenia | | | | | | | | 11 304 | | | | | 10 573 | 21 876 |
| Azerbaijan | | 2 753 | 292 | | 828 | | | 13 929 | 696 | | | | 5 846 | 24 344 |
| Bangladesh 139 92 | 5 17 879 | 16 135 | 4 195 | 752 | 2 258 | 1 341 | | 1 026 | | | | | 1 555 | 185 066 |
| Bhutan | 1 380 | 881 | 2 | 3 414 | | 17 | 122 | | | | | | 155 | 5 971 |
| | | 361 | | | | | | | | | | | | 25 519 |

| | | | | | ø | | | | | | 1 | | | Statis | |
|---|--------------------------------------|--|---|--|--|---|-------------------------|--|---|-------------------------------|--------------------|---------------------|---------|-------------------------------------|--|
| | development cooperation | Regional allocation | NGOs | Industrial and commercial facilities | Research and human resource development | Extended cooperation ² | Experts and consultants | Humanitarian aid, human rights and refugees | Peace, reconcili- ation and democracy | Mułti-bilateral assistance | Debt relief | Loan instalments | NORFUND | Other ³ | Total |
| China | | 686 | 11 561 | 6 132 | 12 595 | 25 381 | 460 | 18 626 | | 369 | | | 9 990 | 1 011 | 86 811 |
| Combodia | | 23 242 | 10 618 | 8 898 | | 571 | 83 | 5 631 | 400 | 1 113 | | | | | 50 556 |
| East Timor | | 23 550 | 500 | | 617 | 2 000 | | 15 018 | | | | | | | 41 685 |
| Georgia | | | | | | | | | 15 790 | | | | | 12 168 | 27 958 |
| India | | 19 764 | 24 072 | 742 | 938 | 21 739 | 655 | 32 427 | 165 | 1 528 | | | 115 | 2 161 | 104 306 |
| Indonesia | | 4 300 | 6 822 | 233 | 789 | 4 711 | 141 | 18 534 | 6 000 | | | | | 33 | 41 563 |
| Iraq | | | | | | | | 46 089 | | | | | | 49 785 | 95 873 |
| Iran | | | | | | | | 2 516 | | | | | | 30 944 | 33 460 |
| Jordan | | 10 339 | 924 | | 68 | | | 4 333 | | 1 991 | | | | 678 | 18 332 |
| Kazakhstan | | | | | | | | | 1 108 | 884 | | | | 6 505 | 8 497 |
| Kirghizsistan | | | | | | | | | 264 | | | | | 4 276 | 4 539 |
| Laos | | 15 776 | 5 099 | 12 771 | | 5 805 | | | | 3 829 | | | | | 43 280 |
| Lebanon | | | 5 768 | | 61 | 194 | | 30 593 | | | | | | 1 873 | 38 490 |
| Malaysia | | | 1 677 | | | | | | | | | | | 2 350 | 4 026 |
| Maldives | | | | 89 | | | | | | | | | | 78 | 167 |
| Mongolia | | 1 529 | 5 693 | | | 4 500 | | 6 966 | | 1 139 | | | | 31 174 | 51 000 |
| | 39 991 | 11 403 | 16 038 | 21 760 | 4 668 | 123 | 616 | 390 | | 2 500 | | | | 5 831 | 103 320 |
| North Korea | | | | | | 180 | | 28 436 | 2 700 | | | | | | 31 316 |
| Pakistan | | 18 105 | 10 385 | | 74 | 8 631 | 333 | 147 | | 827 | | | | 11 069 | 49 571 |
| Palestinian Area | 93 935 | 72 036 | 24 757 | 25 400 | 4 713 | 4 091 | 1 302 | 87 125 | 13 502 | | | | | 10 000 | 336 860 |
| Philippines | | | 7 051 | 1 292 | 3 651 | | | 884 | 2 145 | | | | | | 15 022 |
| Saudi Arabia | | | | | | | | | | | | | | 13 | 13 |
| | 30 116 | 35 029 | 16 632 | 35 134 | 618 | 2 258 | 473 | 9 371 | 216 | 566 | | | 1 080 | 5 209 | 136 702 |
| Syria | | 1 900 | | | 1 206 | | | 1 800 | | 564 | | | | 2 721 | 8 191 |
| Tadzhikistan | | | | | | | | | 5 647 | | | | | 1 856 | 7 503 |
| Thailand | | | 956 | 214 | 77 | 126 | | 721 | 50 | | | | 10 764 | | 12 908 |
| Turkmenistan | | | | 200 | | | | | | | | | | 143 | 343 |
| Uzbekistan | | | | | | | | | 2 834 | | | | | 4 108 | 6 942 |
| Vietnam | | 26 572 | 3 815 | 224 | 12 067 | 6 409 | 389 | 1 071 | | | | | | 622 | 51 168 |
| Yemen | | | 302 | | | (0) | | 0.710 | | | | | | 155 | 458 |
| Middle East, unspec | | 9 941 | | | | 60 | | 3 740 | 10 841 | | | | | | 24 584 |
| South Asia unspeci | tied | 10.005 | 998 | 0.40 | 89 | 10.005 | 000 | 2 039 | 07.0.40 | 397 | | | | | 3 523 |
| Asia unspecified Total Asia 3 | 03 971 | 12 825 306 851 | 7 341 197 414 | 243 117 821 | 3 047 49 444 | 18 935 108 835 | 230 6 039 | 20 580 655 395 | 37 943 126 395 | 10 253 35 656 | | | 21 949 | 240 445 | 111 396 2 170 215 |
| LATIN AMERICA | 03 97 1 | 300 631 | 197 414 | 11/ 021 | 47 444 | 100 035 | 0 039 | 055 375 | 120 395 | 33 030 | | | 21 949 | 240 445 | 2 1/0 215 |
| Argentina | | | 125 | | | | | 249 | | | | | | | 374 |
| Barbados | | | - 67 | | | | | 247 | | | | | | | - 67 |
| Belize | | | 284 | | | | | | | | | | | | 284 |
| Bolivia | | | 27 907 | | | 37 | | 1 000 | | | | | | | 28 944 |
| Brazil | | 010 | 27 707 | | | 5/ | | 1 000 | | | | | | | |
| Chile | | | 10 85/ | | | 146 | | | | | | | | 222 | 21 400 |
| CIIIIE | | 918 2 703 | 19 854 | | | 146 | | 249 | | | | | | 233 | 21 400 |
| Colombia | | 2 793 | 3 553 | | 68 | | | 249 391 | 13 547 | | | | | 101 | 6 838 |
| Colombia Costa Rica | | | 3 553 6 166 | 3 | 68 | 146 704 | | 249 | 13 547 | | | | | | 6 838 66 349 |
| Costa Rica | | 2 793 9 300 | 3 553 6 166 538 | 3 | 68 3 135 | 704 | 24 | 249 391 36 042 | | 1 /70 | | | | 101 522 | 6 838 66 349 3 676 |
| Costa Rica Cuba | c | 2 793 | 3 553 6 166 538 4 164 | | | | 26 | 249 391 36 042 1 913 | 13 547 252 | 1 479 | | | | 101 | 6 838 66 349 3 676 15 474 |
| Costa Rica Cuba Dominican Republi | c | 2 793 9 300 7 304 | 3 553 6 166 538 4 164 1 738 | 3 | 3 135 | 704 | 26 | 249 391 36 042 1 913 1 378 | | 1 479 | | | | 101 522 | 6 838 66 349 3 676 15 474 3 751 |
| Costa Rica Cuba Dominican Republi Ecuador | c | 2 793 9 300 7 304 8 001 | 3 553 6 166 538 4 164 1 738 15 214 | | | 704 | 26 | 249 391 36 042 1 913 1 378 2 021 | | 1 479 | | | | 101 522 33 | 6 838 66 349 3 676 15 474 3 751 25 338 |
| Costa Rica Cuba Dominican Republi Ecuador El Salvador | c | 2 793 9 300 7 304 8 001 4 701 | 3 553 6 166 538 4 164 1 738 15 214 2 378 | | 3 135 | 704 303 15 | | 249 391 36 042 1 913 1 378 2 021 15 979 | 252 | 1 479 | | | | 101 522 | 6 838 66 349 3 676 15 474 3 751 25 338 23 120 |
| Costa Rica Cuba Dominican Republi Ecuador El Salvador Guatemala | c | 2 793 9 300 7 304 8 001 | 3 553 6 166 538 4 164 1 738 15 214 2 378 30 675 | | 3 135 | 704 | 26 | 249 391 36 042 1 913 1 378 2 021 15 979 632 | 252 | | | | | 101 522 33 | 6 838 66 349 3 676 15 474 3 751 25 338 23 120 89 519 |
| Costa Rica Cuba Dominican Republi Ecuador El Salvador Guatemala Haiti | c | 2 793 9 300 7 304 8 001 4 701 52 353 | 3 553 6 166 538 4 164 1 738 15 214 2 378 30 675 752 | 634 | 3 135 | 704 303 15 | | 249 391 36 042 1 913 1 378 2 021 15 979 632 10 956 | 252 1 363 3 000 | 1 479 | 170 770 | | | 101 522 33 | 6 838 66 349 3 676 15 474 3 751 25 338 23 120 89 519 18 707 |
| Costa Rica Cuba Dominican Republi Ecuador El Salvador Guatemala Haiti Honduras | c | 2 793 9 300 7 304 8 001 4 701 | 3 553 6 166 538 4 164 1 738 15 214 2 378 30 675 752 4 026 | | 3 135 | 704 303 15 120 | | 249 391 36 042 1 913 1 378 2 021 15 979 632 | 252 | | 178 772 | | | 101 522 33 | 6 838 66 349 3 676 15 474 3 751 25 338 23 120 89 519 18 707 196 299 |
| Costa Rica Cuba Dominican Republi Ecuador El Salvador Guatemala Haiti Honduras Jamaica | c | 2 793 9 300 7 304 8 001 4 701 52 353 | 3 553 6 166 538 4 164 1 738 15 214 2 378 30 675 752 4 026 2 150 | 634 | 3 135 | 704 303 15 120 655 | | 249 391 36 042 1 913 1 378 2 021 15 979 632 10 956 611 | 252 1 363 3 000 | 4 000 | 178 772 | | | 101 522 33 | 6 838 66 349 3 676 15 474 3 751 25 338 23 120 89 519 18 707 196 299 2 805 |
| Costa Rica Cuba Dominican Republi Ecuador El Salvador Guatemala Haiti Honduras Jamaica Mexico | | 2 793 9 300 7 304 8 001 4 701 52 353 3 767 | 3 553 6 166 538 4 164 1 738 15 214 2 378 30 675 752 4 026 2 150 2 624 | 634 8 988 | 3 135 102 4 330 | 704 303 15 120 655 22 | 46 | 249 391 36042 1913 1378 2021 15979 632 10956 611 219 | 252 1 363 3 000 | 4 000 | 178 772 | | 1 495 | 101 522 33 | 6 838 66 349 3 676 15 474 3 751 25 338 23 120 89 519 18 707 196 299 2 805 3 584 |
| Costa Rica Cuba Dominican Republi Ecuador El Salvador Guatemala Haiti Honduras Jamaica Mexico Nicaragua | c 29 940 | 2 793 9 300 7 304 8 001 4 701 52 353 | 3 553 6 166 538 4 164 1 738 15 214 2 378 30 675 752 4 026 2 150 2 624 39 415 | 634 8 988 20 171 | 3 135 | 704 303 15 120 655 | | 249 391 36 042 1 913 1 378 2 021 15 979 632 10 956 611 | 252 1 363 3 000 | 4 000 | 178 772 | | 1 495 | 101 522 33 | 6 838 66 349 3 676 15 474 3 751 25 338 23 120 89 519 18 707 196 299 2 805 3 584 131 547 |
| Costa Rica Cuba Dominican Republi Ecuador El Salvador Guatemala Haiti Honduras Jamaica Mexico Nicaragua | | 2 793 9 300 7 304 8 001 4 701 52 353 3 767 | 3 553 6 166 538 4 164 1 738 15 214 2 378 30 675 752 4 026 2 150 2 624 39 415 5 070 | 634 8 988 | 3 135 102 4 330 2 505 | 704 303 15 120 655 22 3 470 | 46 | 249 391 36 042 1 913 1 378 2 021 15 979 632 10 956 611 219 5 317 | 252 1 363 3 000 1 35 | 4 000 | 178 772 | | 1 495 | 101 522 333 47 | 6 838 66 349 3 676 15 474 3 751 25 338 23 120 89 519 18 707 196 299 2 805 3 584 131 547 5 783 |
| Costa Rica Cuba Dominican Republi Ecuador El Salvador Guatemala Haiti Honduras Jamaica Mexico Nicaragua Paraguay Peru | | 2 793 9 300 7 304 8 001 4 701 52 353 3 767 | 3 553 6 166 538 4 164 1 738 15 214 2 378 30 675 752 4 026 2 150 2 624 39 415 5 070 11 398 | 634 8 988 20 171 | 3 135 102 4 330 | 704 303 15 120 655 22 | 46 | 249 391 36042 1913 1378 2021 15979 632 10956 611 219 | 252 1 363 3 000 | 4 000 | 178 772 | | 1 495 | 101 522 33 | 6 838 66 349 3 676 15 474 3 751 25 338 23 120 89 519 18 707 196 299 2 805 3 584 131 547 5 783 19 337 |
| Costa Rica Cuba Dominican Republi Ecuador El Salvador Guatemala Haiti Honduras Jamaica Mexico Nicaragua Paraguay Peru Uruguay | | 2 793 9 300 7 304 8 001 4 701 52 353 3 767 | 3 553 6 166 538 4 164 1 738 15 214 2 378 30 675 752 4 026 2 150 2 624 39 415 5 070 | 634 8 988 20 171 | 3 135 102 4 330 2 505 | 704 303 15 120 655 22 3 470 14 | 46 | 249 391 36 042 1 913 1 378 2 021 15 979 632 10 956 611 219 5 317 7 485 | 252 1 363 3 000 1 35 | 4 000 | 178 772 | | 1 495 | 101 522 333 47 | 6 838 66 349 3 676 15 474 3 751 25 338 23 120 89 519 18 707 196 299 2 805 3 584 131 547 5 783 19 337 114 |
| Costa Rica Cuba Dominican Republi Ecuador El Salvador Guatemala Haiti Honduras Jamaica Mexico Nicaragua Paraguay Peru Uruguay Venezuela | 29 940 | 2 793 9 300 7 304 8 001 4 701 52 353 3 767 | 3 553 6 166 538 4 164 1 738 15 214 2 378 30 675 752 4 026 2 150 2 624 39 415 5 070 11 398 | 634 8 988 20 171 | 3 135 102 4 330 2 505 | 704 303 15 120 655 22 3 470 14 | 46 | 249 391 36 042 1 913 1 378 2 021 15 979 632 10 956 611 219 5 317 | 252 1 363 3 000 1 35 | 4 000 | 178 772 178 772 | | 1 495 | 101 522 333 47 | 6 838 66 349 3 676 15 474 3 751 25 338 23 120 89 519 18 707 196 299 2 805 3 584 131 547 5 783 19 337 1114 958 |
| Costa Rica Cuba Dominican Republi Ecuador El Salvador Guatemala Haiti Honduras Jamaica Mexico Nicaragua Paraguay Peru Uruguay Venezuela West India unspeci | 29 940 fied | 2 793 9 300 7 304 8 001 4 701 52 353 3 767 20 292 | 3 553 6 166 538 4 164 1 738 15 214 2 378 30 675 752 4 026 2 150 2 624 39 415 5 070 11 398 114 | 634 8 988 20 171 | 3 135 102 4 330 2 505 17 17 | 704 303 15 120 655 22 3 470 14 14 52 50 | 673 | 249 391 36 042 1 913 1 378 2 021 15 979 632 10 956 611 219 5 317 7 485 | 252 1 363 3 000 1 35 | 4 000 | 178 772 | 7.511 | 1 495 | 101 522 33 47 47 233 | 6 838 66 349 3 676 15 474 3 751 25 338 23 120 89 519 18 707 196 299 2 805 3 584 131 547 5 783 19 337 1114 958 |
| Costa Rica Cuba Dominican Republi Ecuador El Salvador Guatemala Haiti Honduras Jamaica Mexico Nicaragua Paraguay Peru Uruguay Venezuela West India unspeci Cent: America, unspeci | 29 940 fied 29 593 | 2 793 9 300 7 304 8 001 4 701 52 353 3 767 20 292 | 3 553 6 166 538 4 164 1 738 15 214 2 378 30 675 752 4 026 2 150 2 624 39 415 5 070 11 398 114 990 | 634 8 988 20 171 | 3 135 102 4 330 2 505 17 17 16 543 | 704 303 15 120 655 22 3 470 | 46 | 249 391 36 042 1 913 1 378 2 021 15 979 632 10 956 611 219 5 317 7 485 | 252 1 363 3 000 1 35 | 4 000 | 178 772 | 7 511 | 1 495 | 101 522 333 47 | 6 838 66 349 3 676 15 474 3 751 25 338 23 120 89 519 18 707 196 299 2 805 3 584 131 547 5 783 19 337 114 958 50 |
| Costa Rica Cuba Dominican Republi Ecuador El Salvador Guatemala Haiti Honduras Jamaica Mexico Nicaragua | 29 940 fied 29 593 pecified | 2 793 9 300 7 304 8 001 4 701 52 353 3 767 20 292 | 3 553 6 166 538 4 164 1 738 15 214 2 378 30 675 752 4 026 2 150 2 624 39 415 5 070 11 398 114 | 634 8 988 20 171 | 3 135 102 4 330 2 505 17 17 | 704 303 15 120 655 22 3 470 14 14 52 50 | 673 | 249 391 36 042 1 913 1 378 2 021 15 979 632 10 956 611 219 5 317 7 485 | 252 1 363 3 000 1 35 | 4 000 | 178 772 178 772 | 7 511 | 1 495 | 101 522 33 47 47 233 | 6 838 66 349 3 676 15 474 3 751 25 338 23 120 89 519 18 707 196 299 2 805 3 584 |

Statistics - total



Statistics - total

| Long-term development cooperation ¹ | Regional allocation | NGOS | Industrial and commercial facilities | Research and human resource development | Exended cooperation ² | Experts and consultants | Humanitarian aid, human rights and refugees | Peace, reconcili- ation and democracy | Multi-bilateral assistance | Debt relief | Loan instalments | NORFUND | Other ³ | Total |
|--|------------------------|---------|--|---|-------------------------------------|----------------------------|--|---|-------------------------------|-------------|---------------------|---------|--------------------|-----------|
| EUROPE | | | | | | | | | | | | | | |
| Albania | | | 135 | | | | | 15 937 | | | | | 10 961 | 27 033 |
| Bosnia-Herzegovina | | | 16 667 | | | 44 | | 75 366 | | | | 2 009 | 57 634 | 151 719 |
| Croatia | | | | | | | | 91 203 | | | | | 71 162 | 162 365 |
| Macedonia (FYROM) | | | 1 281 | | | | | 46 367 | | | | | 9 239 | 56 887 |
| Moldova | | | | | | | | 5 826 | | | | | 2 954 | 8 780 |
| Serbia and Montenegro | | | | | | | | 246 543 | | | | | 75 309 | 321 852 |
| Slovenia | | | | | | | | | | | | | 78 | 78 |
| Turkey | | | | | | | 445 | 1 140 | | | | | 24 766 | 26 351 |
| Former Yugoslavia unspec. | | | 89 | | | | | 8 698 | | | | 4 500 | | 13 287 |
| Europe unspecified | | | | | 400 | 114 | | 146 135 | | | | | | 146 649 |
| Total Europe | | | 18 172 | | 400 | 158 | 445 | 637 215 | | | | 6 509 | 252 102 | 915 001 |
| OCEANIA | | | | | | | | | | | | | | |
| Fiji Islands | | 174 | | | | | | | | | | | | 174 |
| Kiribati | | | | | | | | | | | | | 155 | 155 |
| Papua New Guinea | | 1 265 | | | | | | | | | | | | 1 265 |
| Total Oceania | | 1 439 | | | | | | | | | | | 155 | 1 594 |
| Global unspecified - 5 164 | 22 882 | 132 282 | 26 661 | 109 306 | 226 011 | 64 642 | 173 376 | 59 419 | 180 742 | 8 740 | - 39 460 | 4 117 | 107 514 | 1 071 070 |
| Total bilateral bistand 932 291 | 1 368 875 | 767 735 | 354 089 | 248 627 | 429 262 | 80 265 | 1 480 998 | 857 191 | 339 644 | 187 512 | - 39 460 | 61 413 | 792 722 | 7 861 164 |

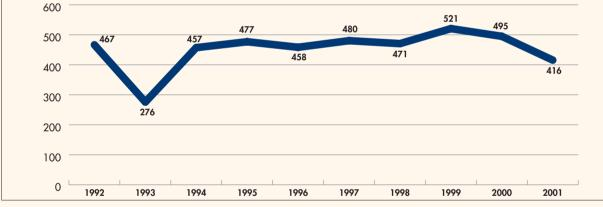
1) Includes Fredskorpset.

2) Extended cooperation includes the allocation for women, culture and environment, and information activities.

2) Leaded cooperation includes in a direction of women control women, on a monitorial control of women.
3) In 2001 "Other" comprises assistance for refugees in Norway (NOK 607.7 million), NORFUND (NOK 61.4 million), earmarked programmes under multilateral allocations (NOK 120.1 million) and general contributions to international NGOs (NOK 65 million).

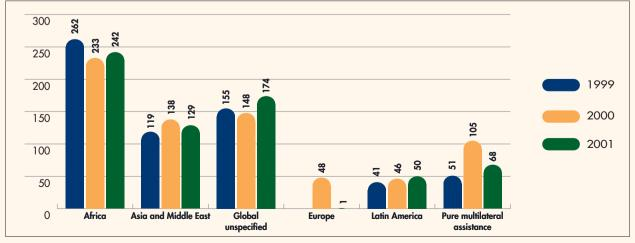
4) Former Zaire.

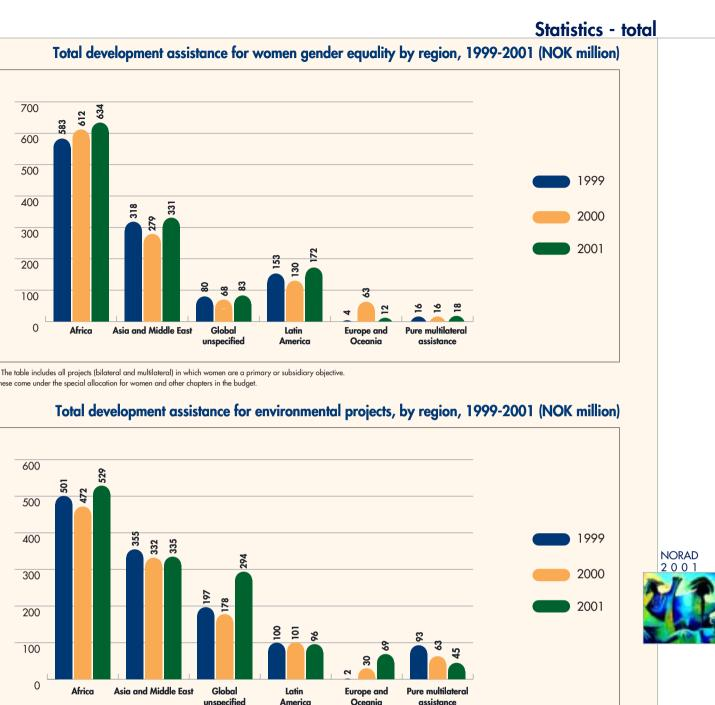
Total assistance through industrial and commercial facilities¹, 1992-2001 (NOK million)

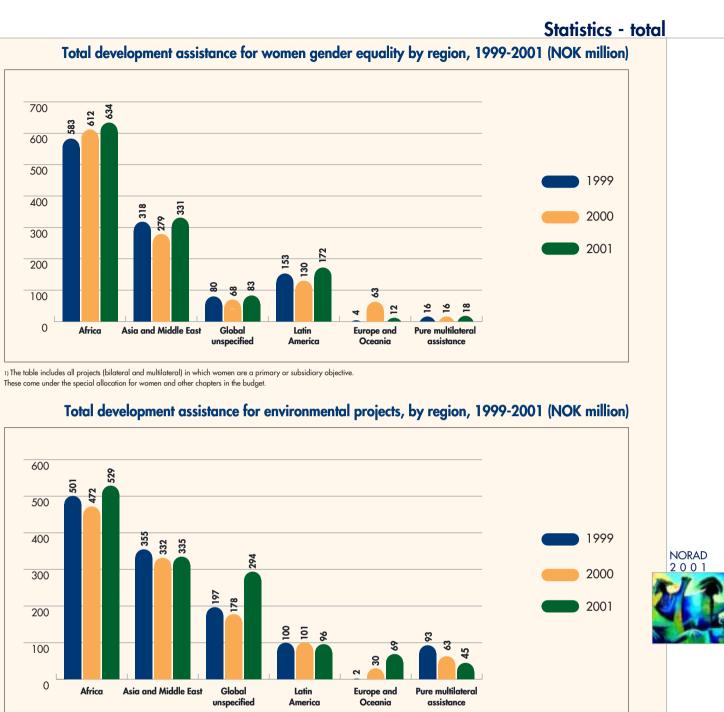


1) Industrial and commercial facilities include Chapter 0157 and NORFUND.

Total assistance for research by region, 1999-2001 (NOK million)







1) The table includes all projects (bilateral and multilateral) in which the environment is a primary or subsidiary objective. These come under the special allocation for the environment and environmental assistance through other chapters in the budget

1) The table includes all projects (bilateral and multilateral) in which research is a primary or subsidiary objective.

Names and addresses of Norwegian embassies with responsibility for development cooperation

Angola

Royal Norwegian Embassy

Caixa Postal 3835 Luanda Tel. + 244 2 44 99 36 Fax. + 244 2 44 62 48 Ambassador: Bjørg S. Leite Tel. (priv.): + 244 2 32 14 19 E-post: emb.luanda@norad.no

Bangladesh

Royal Norwegian Embassy

G.P.O Box 548, Dhaka-1000 Tel. + 880 2 88 1 62 76 Fax. + 880 2 88 2 36 61 Ambassador: Gerd Wahlstrøm Tel. (priv.): + 880 2 88 2 39 29 E-post: emb.dhaka@norad.no

Eritrea

Royal Norwegian Consulate

P.O. Box 5801, Asmara Tel. + 291 1 20 12 91 Fax. + 291 1 12 65 71 E-post: emb.asmara@norad.no

Ethiopia

Royal Norwegian Embassy

P.O. Box 8383, Addis Abeba Tel. + 251 1 71 07 99 Fax. + 251 1 71 12 55 Ambassador: Oskar Oskarsson Tel. (priv.): + 251 1 71 53 87 E-mail: emb.addisabeba@norad.no

Guatemala

Royal Norwegian Embassy

P.O. Box 02 5345, Miami Florida 33102, USA (14 Calle 3-22, Zona 10 Edificio Murano Center Nivel 15 CA-GUATEMALA 01010) Tel. + 502 366 59 08 Fax. + 502 366 59 28 Ambassador: Rolf Berg Tel. (priv.): + 502 368 28 22 E-post: emb.guatemala@norad.no

India

Royal Norwegian Embassy

50C Shantipath, Chanakyapuri New Delhi 110021 Tel. + 91 11 68 73 532 Fax. + 91 11 68 73 814 Ambassador: Truls Hanevold Tel. (priv.): + 91 11 68 85 508 E-mail: emb.newdelhi@norad.no

Malawi

Royal Norwegian Embassy

Arwa House Private Bag B 323 Lilongwe Tel: 265 77 42 11 Fax: 265 77 28 45 Ambassador: Asbjørn Eidhammer Tel. (priv.): + 265 73 11 80 E-post: emb.lilongwe@norad.no

Mozambique

Royal Norwegian Embassy

P.O. Box 828, Maputo Telephone: +(258 1) 480 100/1/2/3/4/5 Fax: +(258 1) 480 107 Ambassador: Henning Stirø Tel. (priv.): + 258 1 48 01 09 E-post: emb.maputo@norad.no

Nepal

Royal Norwegian Embassy

P.O.Box 20765, Kathmandu Tel. + 977 1 54 53 07 Fax. + 977 1 54 52 26 Ambassador: Ingrid Ofstad Tel. (priv.): + 977 1 54 23 63 E-post: emb.kathmandu@norad.no

Nicaragua

Royal Norwegian Embassy Apartado Postal 2090, Managua Tel. + 505 2 66 51 97/98/99 Fax. + 505 2 66 33 03 Ambassador: Idar Johansen Tel. (priv.): + 505 2 65 72 78/71 42 E-post: emb.managua@norad.no

Pakistan

Royal Norwegian Embassy

P.O. Box 1336, Islamabad Tel. + 92 51 22 79 720 Fax. + 92 51 22 79 726 Ambassador: Tore Toreng Tel.(priv.): + 92 22 12 79 731 E-post: emb.islamabad@norad.no

Palestinian Area

Representative Office of Norway to the Palestinian Authority West Bank/Gaza

P.O. Box 25161 Shu' fat 97300 Jerusalem Tel. + 972 2 234 50 50 Faks: +972 2 234 50 79 Tel. Gaza +972 8 282 46 15/25 Head of Office: Geir Pedersen Tel. (priv.): + 972 2 581 53 85 E-post: rep.office.alram@norad.no

Sri Lanka Royal Norwegian Embassy P.O. Box 2010, Colombo

F.O. Box 2010, Colombo Tel. + 94 1 46 96 11/12/13/14 Fax. + 94 1 69 50 09 Ambassador: Jon Westborg Tel. (priv.): + 94 1 67 41 45 E-post: emb.colombo@norad.

South Africa

Royal Norwegian Embassy

P.O. Box 11612, Hatfield 0028 Pretoria 0001 Tel. + 27 12 342 61 00 Fax. + 27 12 342 60 99 Ambassador: Jon Bech Tel.(priv.): + 27 12 46 82 45 E-mail: emb.pretoria@norad.no

Tanzania

Royal Norwegian Embassy

P.O. Box 2646, Dar es Salaam Tel. + 255 22 211 33 66 Fax. + 255 22 211 65 64 Ambassador: Sigrid Romundset Tel. (priv.): + 255 22 266 83 60 E-mail: emb.dar@norad.no

Uganda

Royal Norwegian Embassy

P.O. Box 22770, Kololo, Kampala Tel. + 256 41 34 36 21/67 Fax. + 256 41 34 39 36 Ambassador: Tore F. Gjøs Tel. (priv.): + 256 41 34 26 57 E-post: emb.kampala@norad.no

Vietnam

Royal Norwegian Embassy

G.P.O. Box 296, Hanoi Tel. + 84 4 826 21 11 Fax. + 84 4 826 02 22 Ambassador: Per G. Stavnum Tel. (priv.): + 84 4 934 36 74 E-post: emb.hanoi@norad.no

Zambia

Royal Norwegian Embassy

P.O. Box 34570, Lusaka Tel. + 260 1 25 21 88/25 26 25 Fax. + 260 1 25 39 15 Ambassador: Halvard Lesteberg Tel. (priv.): + 260 1 26 47 78 E-mail: emb.lusaka@norad.no

Zimbabwe

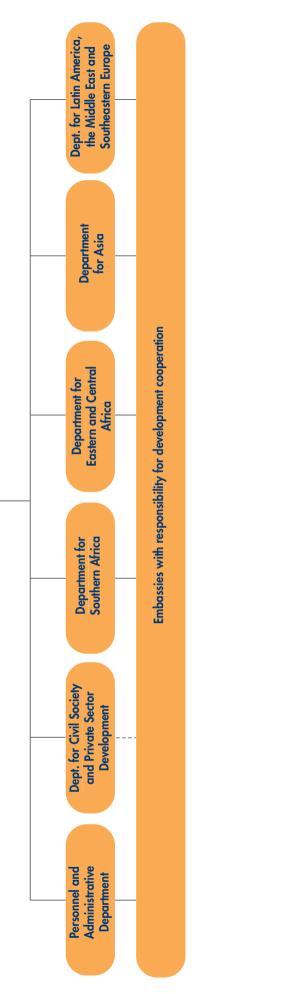
Royal Norwegian Embassy P.O. Box A 510, Avondale, Harare Tel. + 263 4 25 24 26

Fax. + 263 4 25 24 30 Ambassador: Arild Eik Tel. (priv.): + 263 4 74 50 68

E-post: emb.harare@norad.no

The NORAD Organization Director General/ Deputy Director General Department of Communication

Technical Department



The organization



Annual Report 2001

Postal address: P. O. Box 8034 Dep. 0030 OSLO Norway

Office address: Ruseløkkveien 26 OSLO

Tel.: (47) 22 24 20 30

Fax: (47) 22 24 20 31

Internet: www.norad.no

E-mail: postmottak@norad.no



